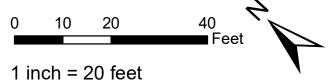


Figure LD1 Site Map with **Site Level Features Lodi Armory** Floor 1

Legend

Lodi Armory 1st Floor

- Air Conditioning Unit
- Boiler
- Light Ballast
- No Access
- Refrigeration Unit
- Split Unit (Air Conditioner/Heater
- Water Cooler



Floor plans georeferenced via headsup digitizing over 2015 aerial photography Locations of air emissions, ODS, and FLBs georeferenced via floor plans



Scale:	1 inch = 20 feet
File:	LD1
Date:	5/20/2019
Created By: Rosalie Hood,	

& Stockton University Michael Hoffman, Alexandria Petrosh

Rowan University

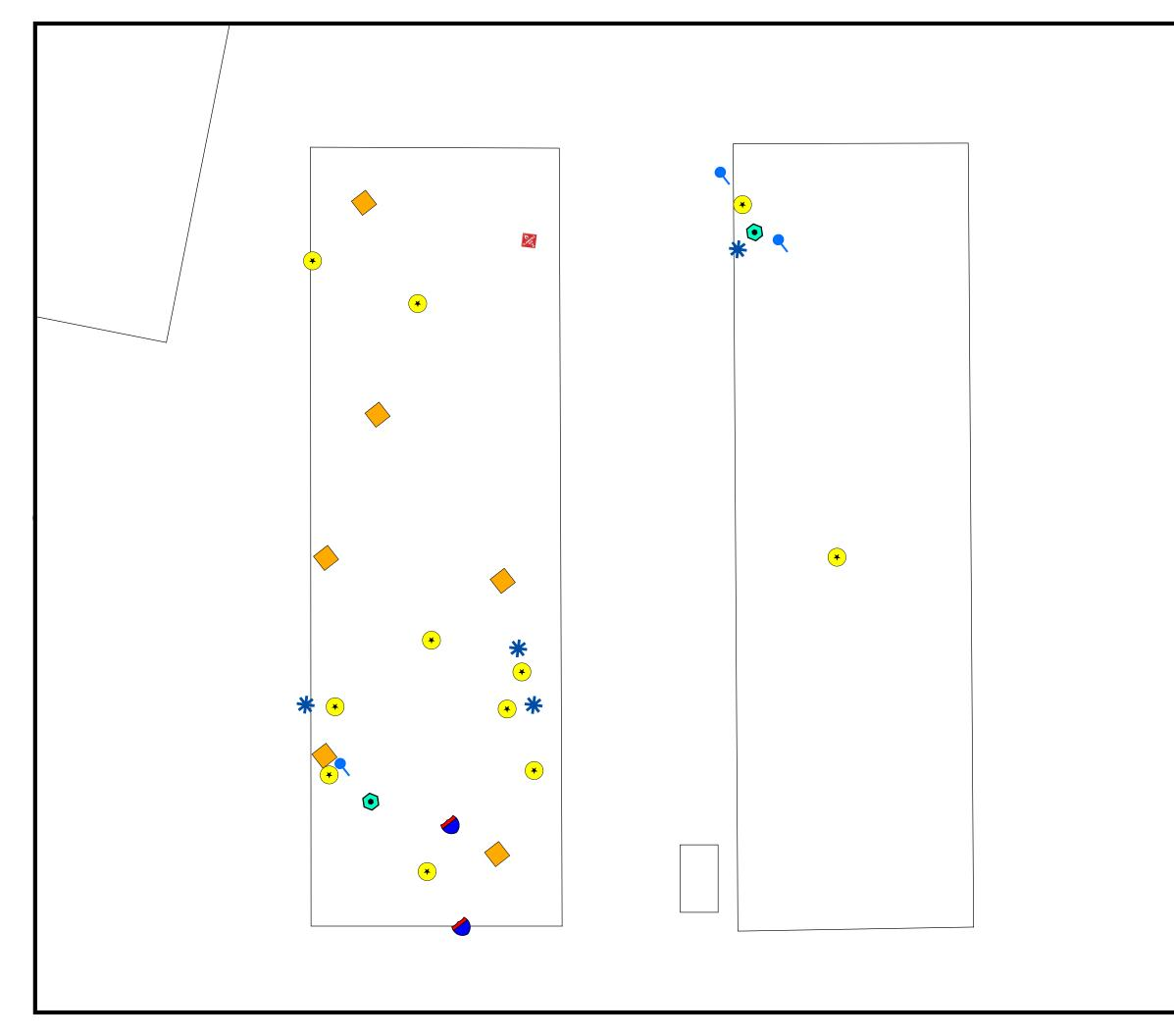
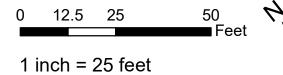


Figure LD2 Site Map with Site Level Features Lodi MSVB 1&2 Floor 1

Legend

MVSB 1&2

- * Air Conditioning Unit
- Flammable Cabinet
- Forced Air Heater
- ★ Light Ballast
- Refrigeration Unit
- Vehicle Recovery Air Conditioning Unit
- Water Cooler





Floor plans georeferenced via headsup digitizing over 2015 aerial photography Locations of air emissions, ODS, and FLBs georeferenced via floor plans



Scale:	1 inch = 25 feet
File:	LD2

Date: 5/20/2019

Created By: Rosalie Hood, Tim Ivancich, Alexandria Petrosh Rowan
University
&
Stockton

University

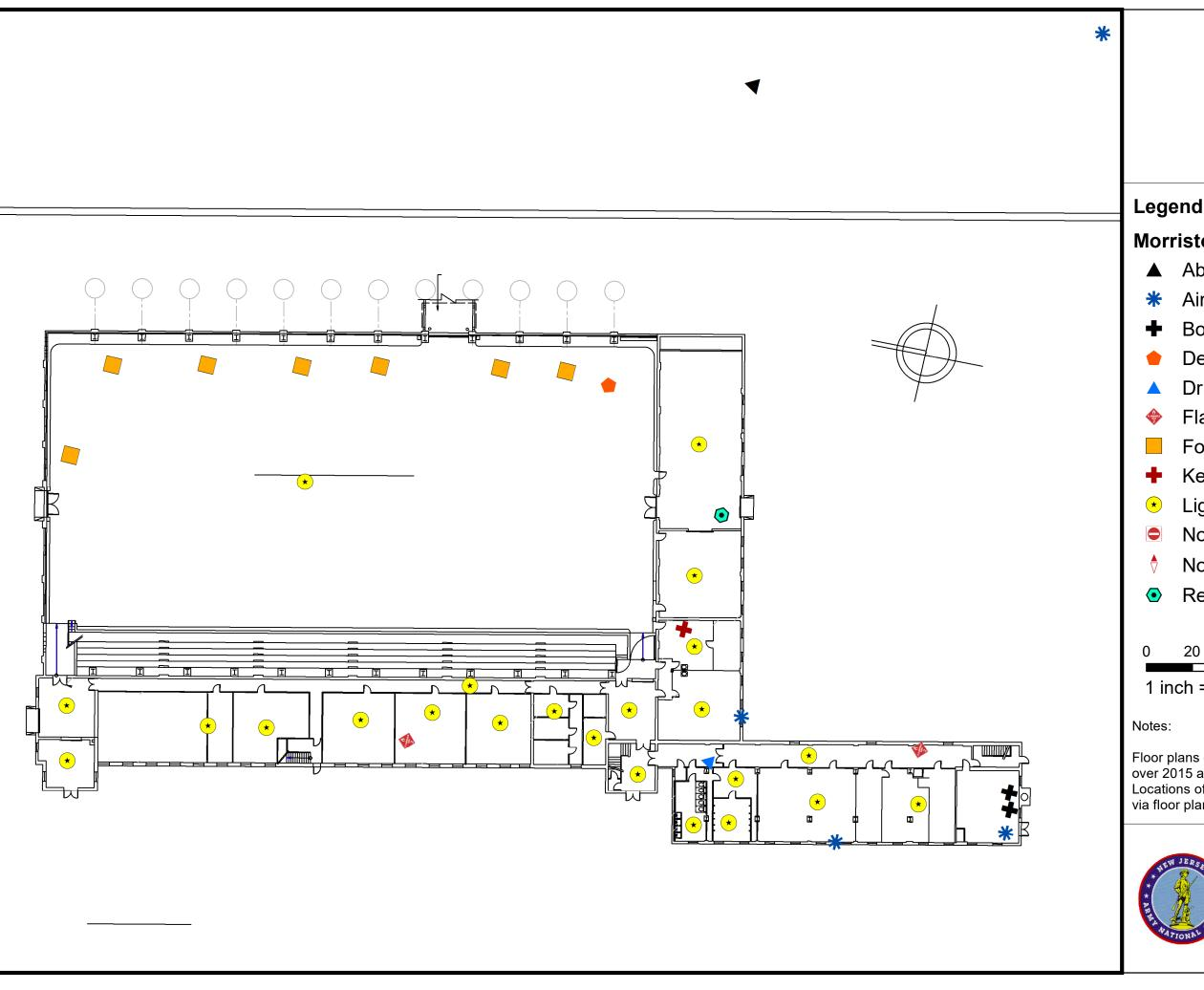


Figure MN1 Site Map with **Site Level Features Morristown Armory** Floor 1

Morristown Armory 1st Floor

- ▲ Above Ground Storage Tank
- Air Conditioning Unit
- Boiler
- **Dehumidifying Unit**
- **Drinking Water Fountain**
- Flammable Cabinet
- Forced Air Heater
- Kegerator
- Light Ballast
- No Access
- No FLBs
- Refrigeration Unit



Floor plans georeferenced via headsup digitizing over 2015 aerial photography
Locations of air emissions, ODS, and FLBs georeferenced via floor plans



Scale:	1 inch = 40 feet	
File:	MN1	
Date:	5/20/2019	
Created By: Rosalie Hood		

Rowan University

& Stockton University

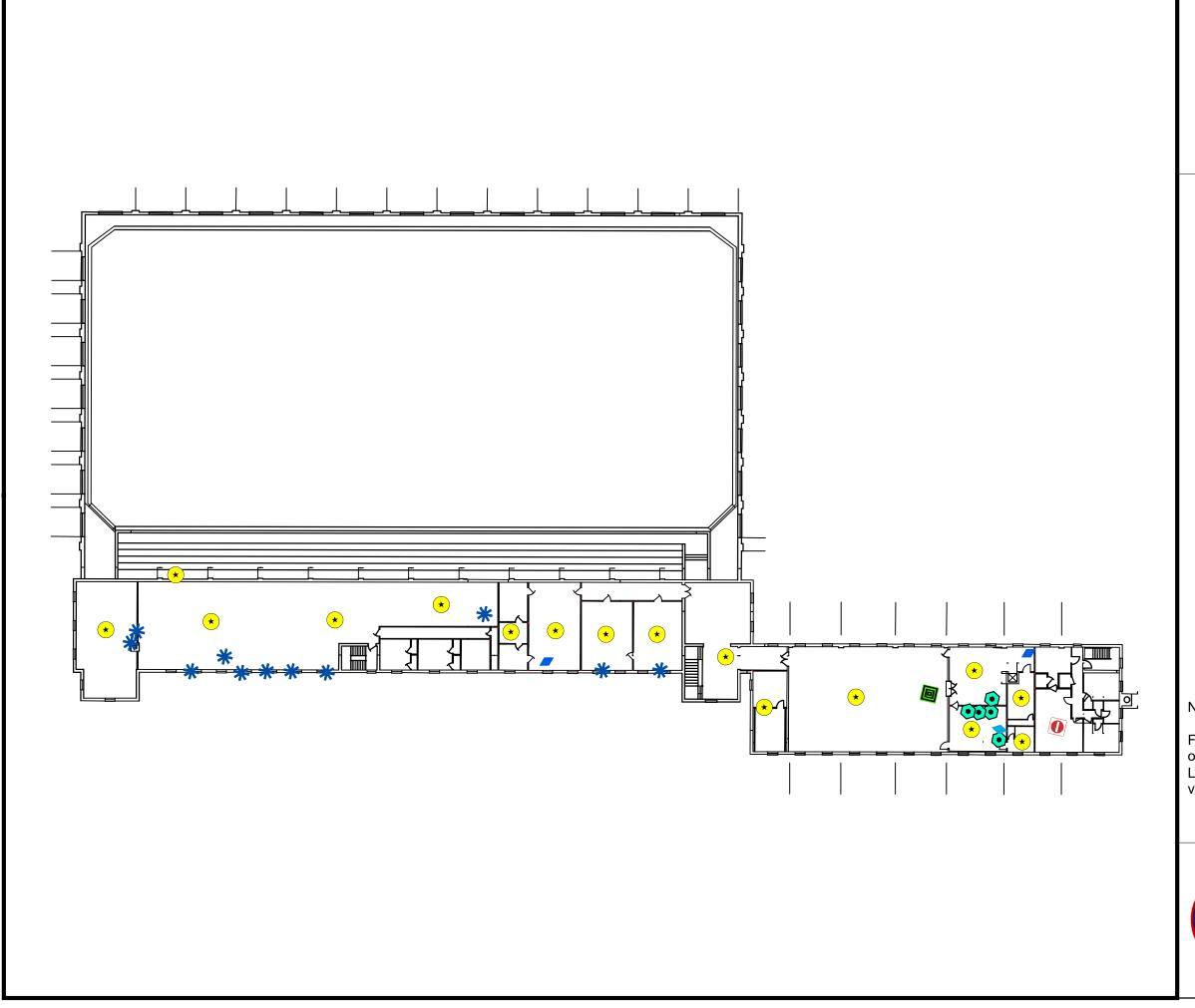



Figure MN2
Site Map with
Site Level Features
Morristown Armory
Floor 2

Legend

Morristown Armory 2nd Floor

- * Air Conditioning Unit
- Chilled Serving Counter
- Freezer Unit
- Ice Machine
- No Access
- Refrigeration Unit
- Light Ballast



Notes:

Floor plans georeferenced via headsup digitizing over 2015 aerial photography Locations of air emissions, ODS, and FLBs georeferenced via floor plans



Scale:	1 inch = 40 feet	t
File:	MN2	

Date: 5/20/2019

Created By: Rosalie Hood Anne Timmreck, Raina Ryan, Alexandria Petrosh Rowan University

& Stockton University

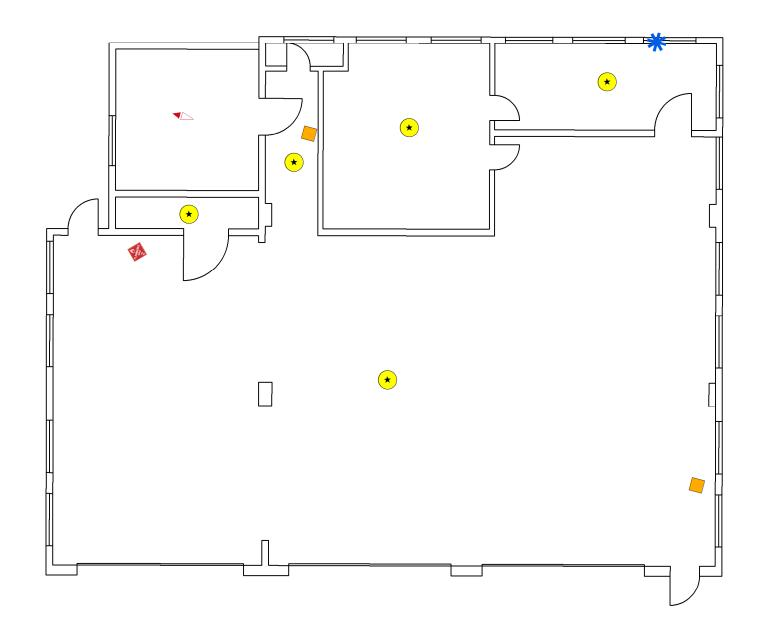
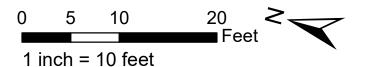


Figure MN3 Site Map with **Site Level Features Morristown Armory** OMS

Legend

Morristown OMS 1st_Floor

- Air Conditioning Unit
- Flammable Cabinet
- Forced Air Heater
- Light Ballast
- No FLBs



Notes:

Floor plans georeferenced via headsup digitizing over 2015 aerial photography Locations of air emissions, ODS, and FLBs georeferenced via floor plans



Scale: 1 inch = 10 feet

File: MN3

Date: 5/20/2019

Created By: Rosalie Hood, Anne Timmreck, Raina Ryan, Alexandria Petrosh

Rowan University & Stockton

University

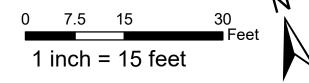


Figure MY1 Site Map with Site Level Features Mount Holly Armory Floor 1

Legend

Mount Holly Armory 1st Floor

- * Air Conditioning Condenser Unit
- Boiler
- Drinking Water Fountain
- lce Machine
- ★ Light Ballast
- No Access
- No FLBs
- Parts Washer
- Refrigeration Unit



Notes:

Floor plans georeferenced via headsup digitizing over 2015 aerial photography
Locations of air emissions, ODS, and FLBs georeferenced via floor plans



Scale:	1 inch = 15 feet
File:	MY1
Date:	5/20/2019
Created	By: Jon McKinnon

ated By: Jon McKinnon,
Michael Hoffman,
Alexandria Petrosh

Stockton
University

Rowan University &

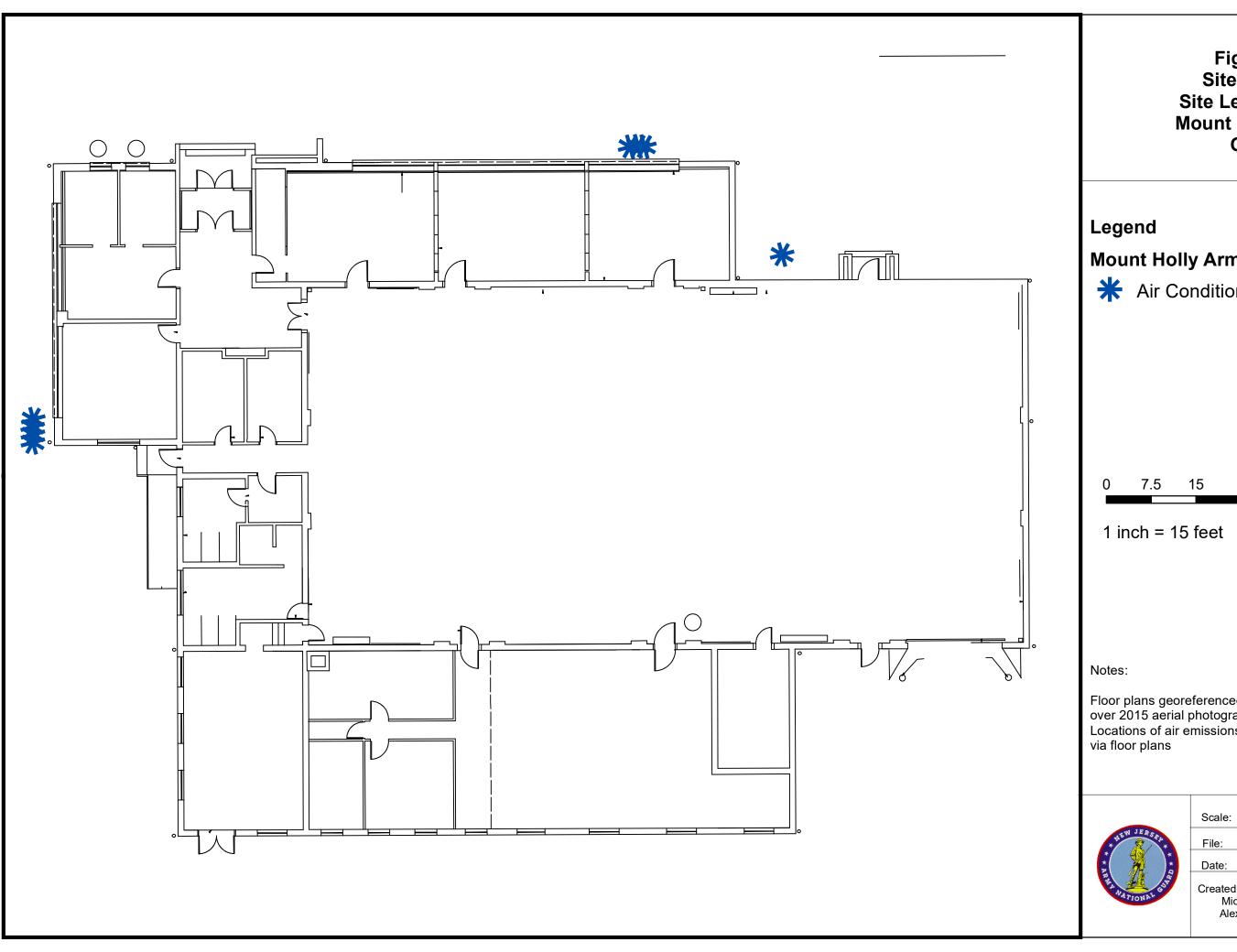


Figure MY2 Site Map with **Site Level Features Mount Holly Armory** Outside

Mount Holly Armory Outside

* Air Conditioning Condenser Unit



Floor plans georeferenced via headsup digitizing over 2015 aerial photography
Locations of air emissions, ODS, and FLBs georeferenced

Scale: 1 inch = 15 feet MY2

Date: 5/20/2019

Created By: Jon McKinnon, Michael Hoffman, Alexandria Petrosh

Rowan University Stockton

University

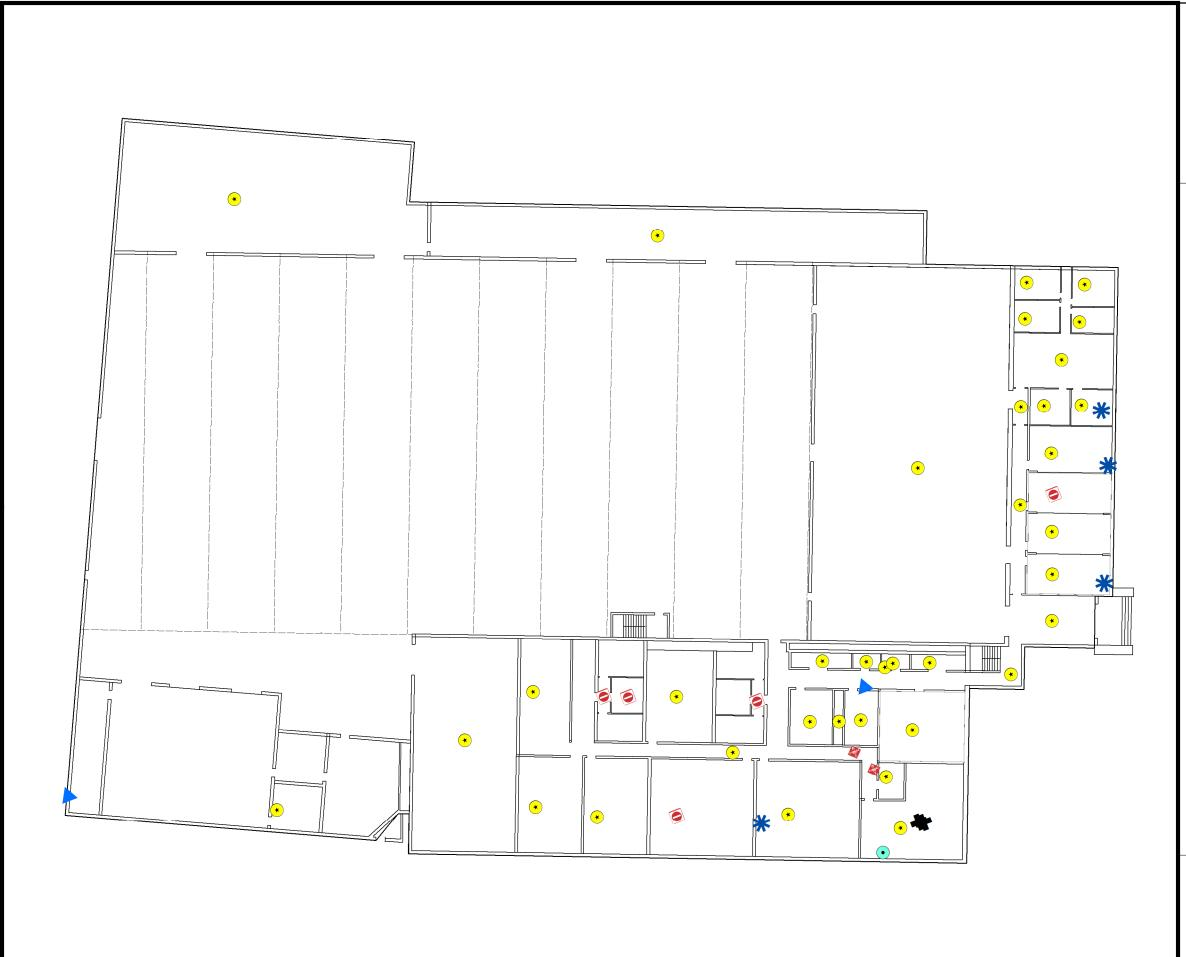


Figure NK1
Site Map with
Site Level Features
Newark Armory
Floor 1

Legend

Newark Armory 1st Floor

- * Air Conditioning Unit
- ♣ Boiler
- △ Drinking Water Fountain
- Flammable Cabinet
- Hot Water Heater
- Light Ballast
- No Access
- No FLBs
- Split Unit (Air Conditioner/Heater



Notes:

Floor plans georeferenced via headsup digitizing over 2015 aerial photography Locations of air emissions, ODS, and FLBs georeferenced via floor plans



Scale:	1 inch = 30 feet	
File:	NK1	
Date:	5/20/2019	
Created D. v. Decelie Head		

Date: 5/20/2019

Created By: Rosalie Hood,
Michael Hoffman,
Alexandria Petrosh

& Stockton
University

Rowan University

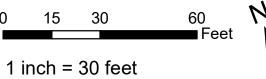


Figure NK2 Site Map with Site Level Features Newark Armory Floor 2

Legend

Newark Armory 2nd Floor

- * Air Conditioning Unit
- Drinking Water Fountain
- Hot Water Heater
- Ice Machine
- ★ Light Ballast
- Refrigeration Unit
- No Access





Notes:

Floor plans georeferenced via headsup digitizing over 2015 aerial photography Locations of air emissions, ODS, and FLBs georeferenced via floor plans



Scale:	1 inch = 30 feet
File:	NK2

Date: 5/20/2019

Created By: Rosalie Hood, Michael Hoffman, Alexandria Petrosh University &
Stockton
University

Rowan

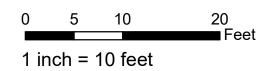


Figure NK3 Site Map with Site Level Features Newark OMS Floor 1

Legend

Newark OMS

- * Air Conditioning Unit
- Drinking Water Fountain
- Flammable Cabinet
- ★ Light Ballast
- Forced Air Heater





Floor plans georeferenced via headsup digitizing over 2015 aerial photography Locations of air emissions, ODS, and FLBs georeferenced via floor plans



Scale:	1 inch = 10 fee	ŧ
File:	NK3	

Date: 5/20/2019

Created By: Rosalie Hood,

ated By: Rosalie Hood, Michael Hoffman, Alexandria Petrosh

Rowan University

& Stockton University

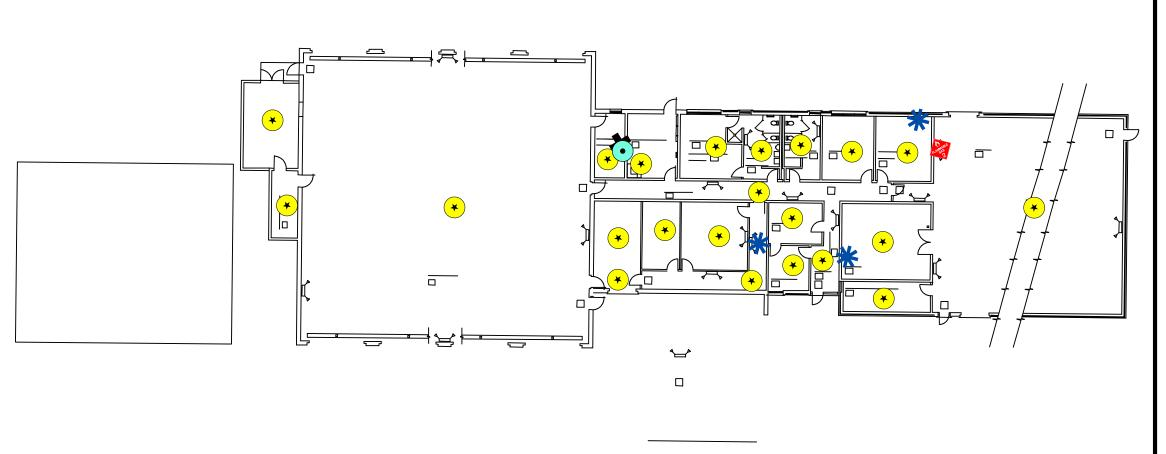


Figure OU1 Site Map with Site Level Features Old UTES Floor 1

Legend

Old UTES Armory 1st Floor


* Air Conditioning Unit

Boiler

Flammable Cabinet

Hot Water Heater

★ Light Ballast



Notes:

Floor plans georeferenced via headsup digitizing over 2015 aerial photography
Locations of air emissions, ODS, and FLBs georeferenced via floor plans



Scale:	1 inch = 35 feet
File:	OU1
Date:	5/20/2019
	d By: Rosalie Hood,

Alexandria Petrosh

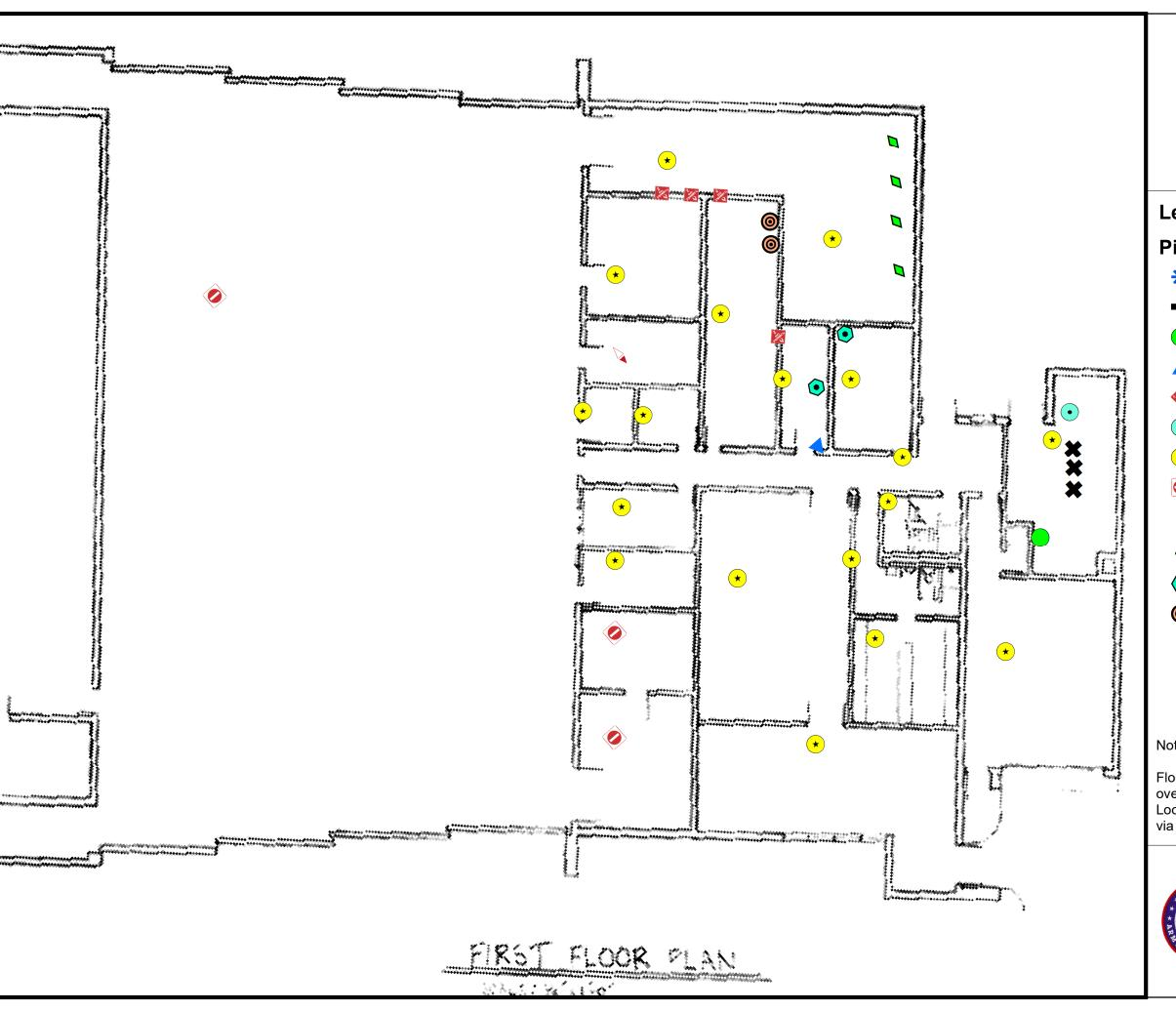
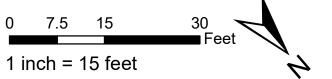


Figure PY1
Site Map with
Site Level Features
Picatinny Armory
Floor 1

Legend

Picatinny Armory 1st Floor

- * Air Conditioning Unit
- Boiler
- Compressed Air Dryer
- Drinking Water Fountain
- Flammable Cabinet
- Hot Water Heater
- Light Ballast
- No Access
- No FLBs
- ♦ Recovery Unit
- Refrigeration Unit
- Welding Operation



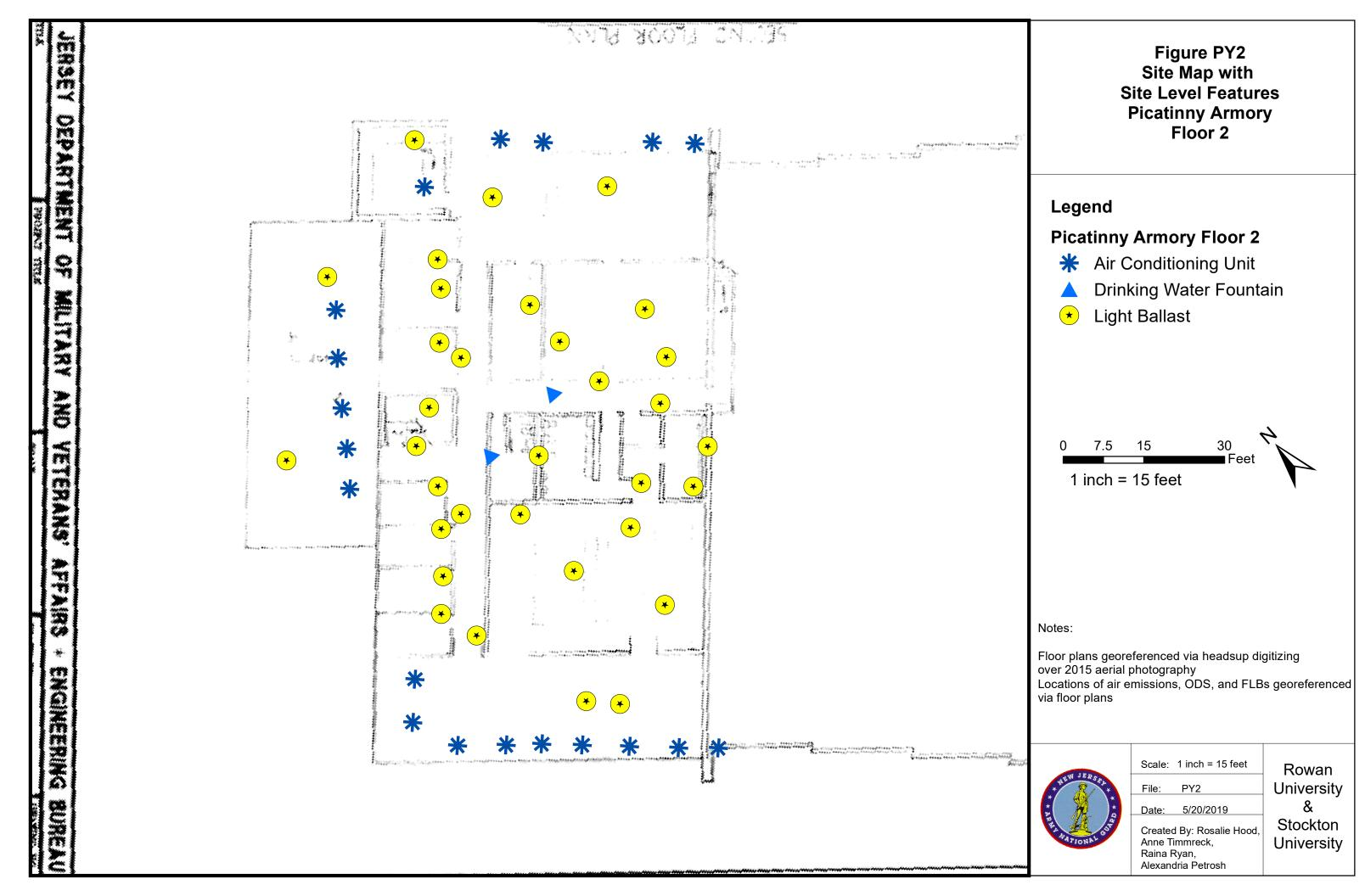
Notes:

Floor plans georeferenced via headsup digitizing over 2015 aerial photography Locations of air emissions, ODS, and FLBs georeferenced via floor plans



Scale:	1 inch = 15 feet
File:	PY1
Date:	5/20/2019
Create Tim Iva	d By: Rosalie Hood, incich,

Alexandria Petrosh



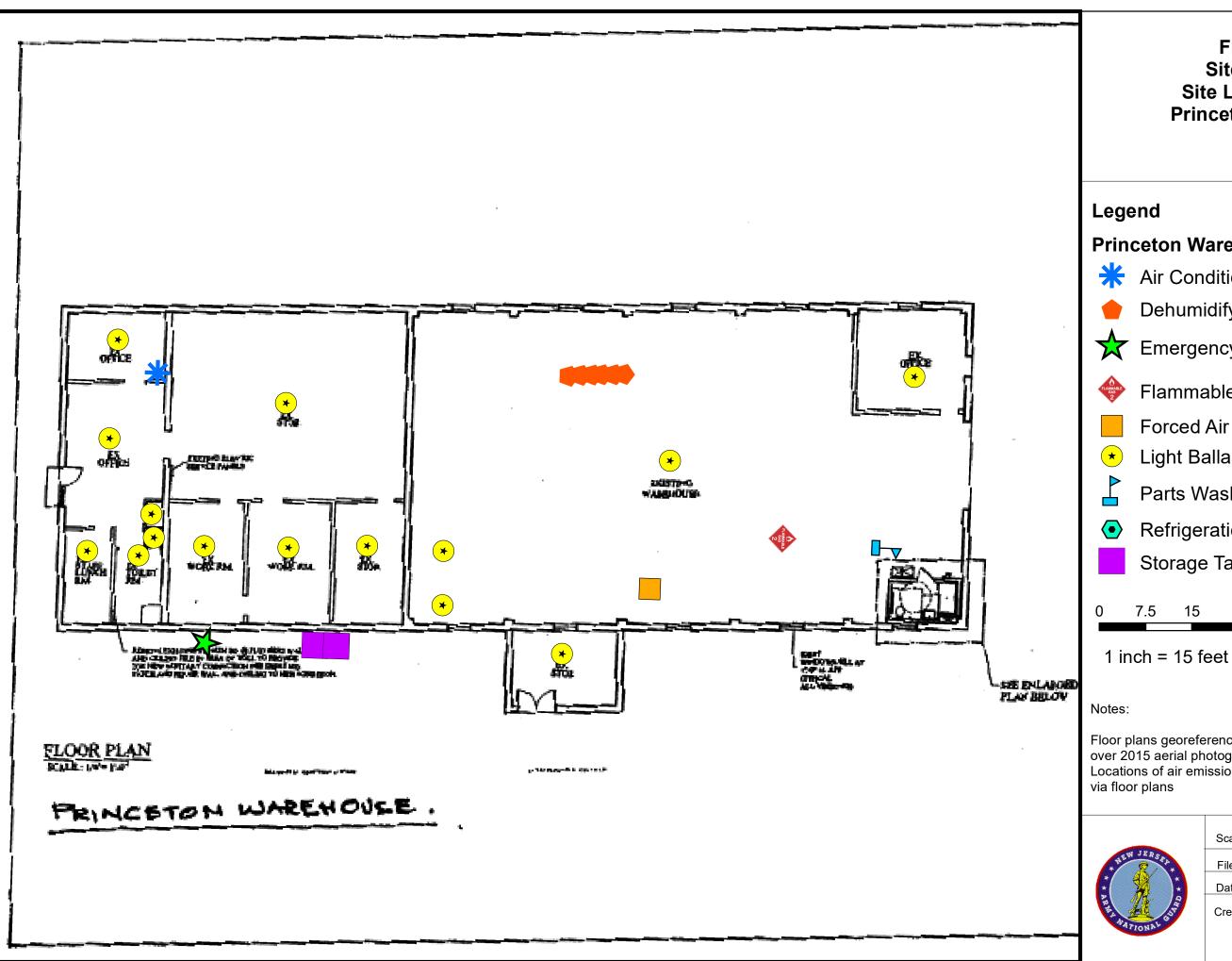


Figure PN1 Site Map with **Site Level Features Princeton Warehouse** Floor 1

Legend

Princeton Warehouse 1st Floor

Air Conditioning Unit

Dehumidifying Unit

Emergency Generator

Flammable Cabinet

Forced Air Heater

Light Ballast

Parts Washer

Refrigeration Unit

Storage Tank

7.5



Rowan University

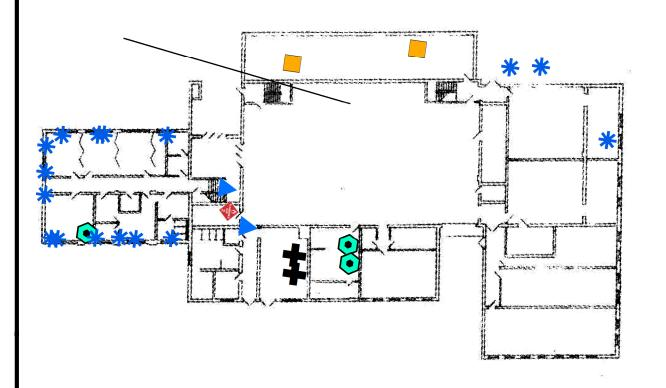
Stockton

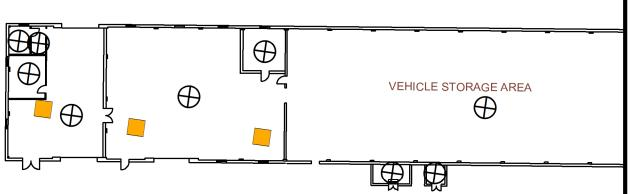
Floor plans georeferenced via headsup digitizing over 2015 aerial photography Locations of air emissions, ODS, and FLBs georeferenced via floor plans



Scale:	1 inch = 15 feet
File:	PN1
Date:	5/20/2019

Created By: Rosalie Hood, Michael Hoffman, University Alexandria Petrosh





RIVERDALE (MVSB) Floor Plan


±274'-0"

Figure RE1 Site Map with Site Level Features Riverdale Armory & OMS Floor 1

Legend

Riverdale Armory & OMS Floor 1

- * Air Conditioning Unit
- Boiler
- Drinking Water Fountain
- Flammable Cabinet
- Forced Air Heater
- Light Ballast
- No Access
- ♦ No FLBs
- \bigoplus OMS
- Refrigeration Unit



Notes:

Floor plans georeferenced via headsup digitizing over 2015 aerial photography Locations of air emissions, ODS, and FLBs georeferenced

via floor plans



Scale:	1 inch = 40 feet
File:	RE1
Date:	5/20/2019

Created By: Hannah Buckley, Alexandria Petrosh University &
Stockton
University

Rowan

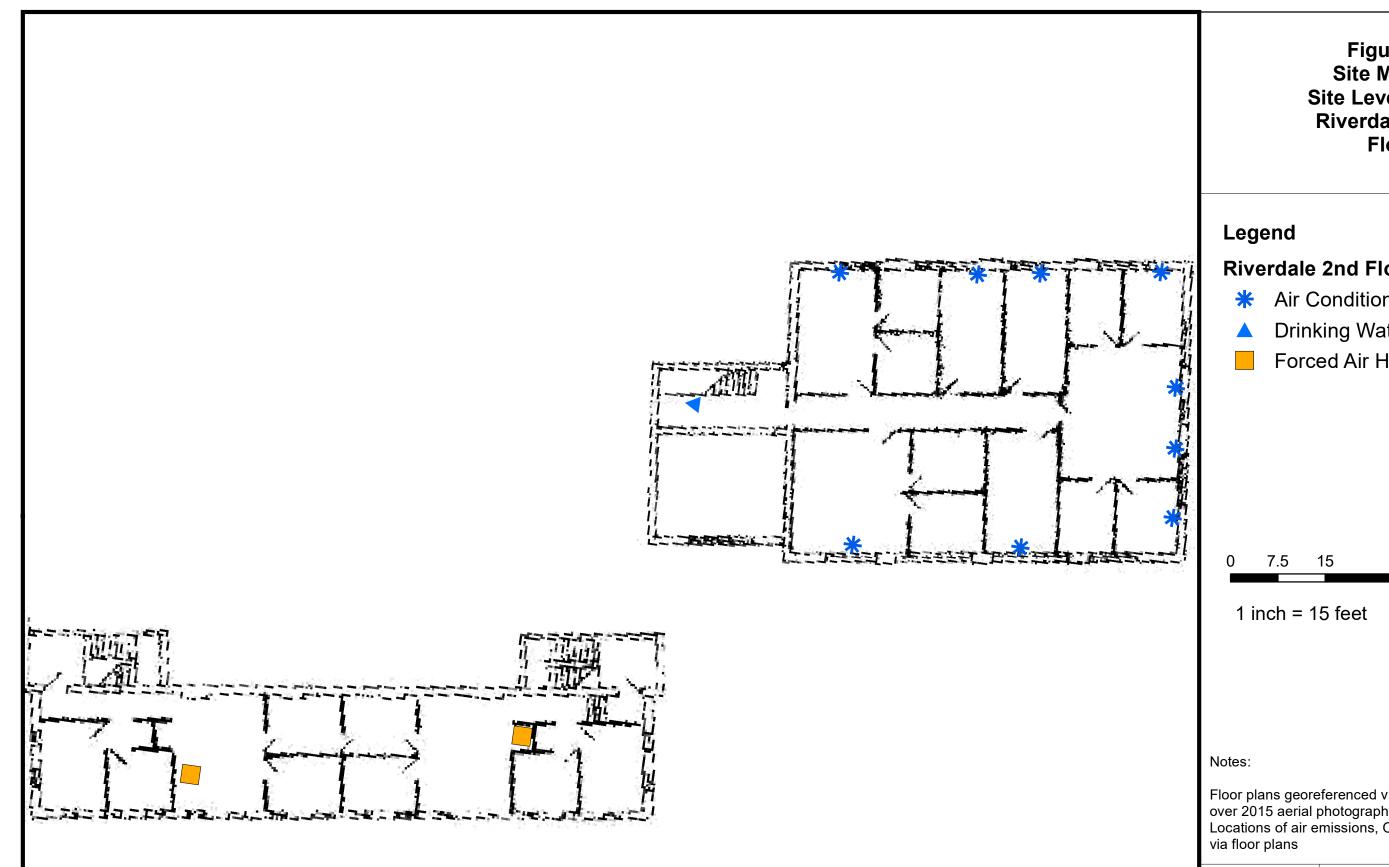


Figure RE2 Site Map with **Site Level Features Riverdale Armory** Floor 2

Riverdale 2nd Floor a&b

Air Conditioning Unit

Drinking Water Fountain

Forced Air Heater



Floor plans georeferenced via headsup digitizing over 2015 aerial photography
Locations of air emissions, ODS, and FLBs georeferenced



Scale:	1 inch = 15 feet
File:	RE2
Date:	5/20/2019

Stockton Created By: Hannah Buckley, Alexandria Petrosh University

Rowan University &

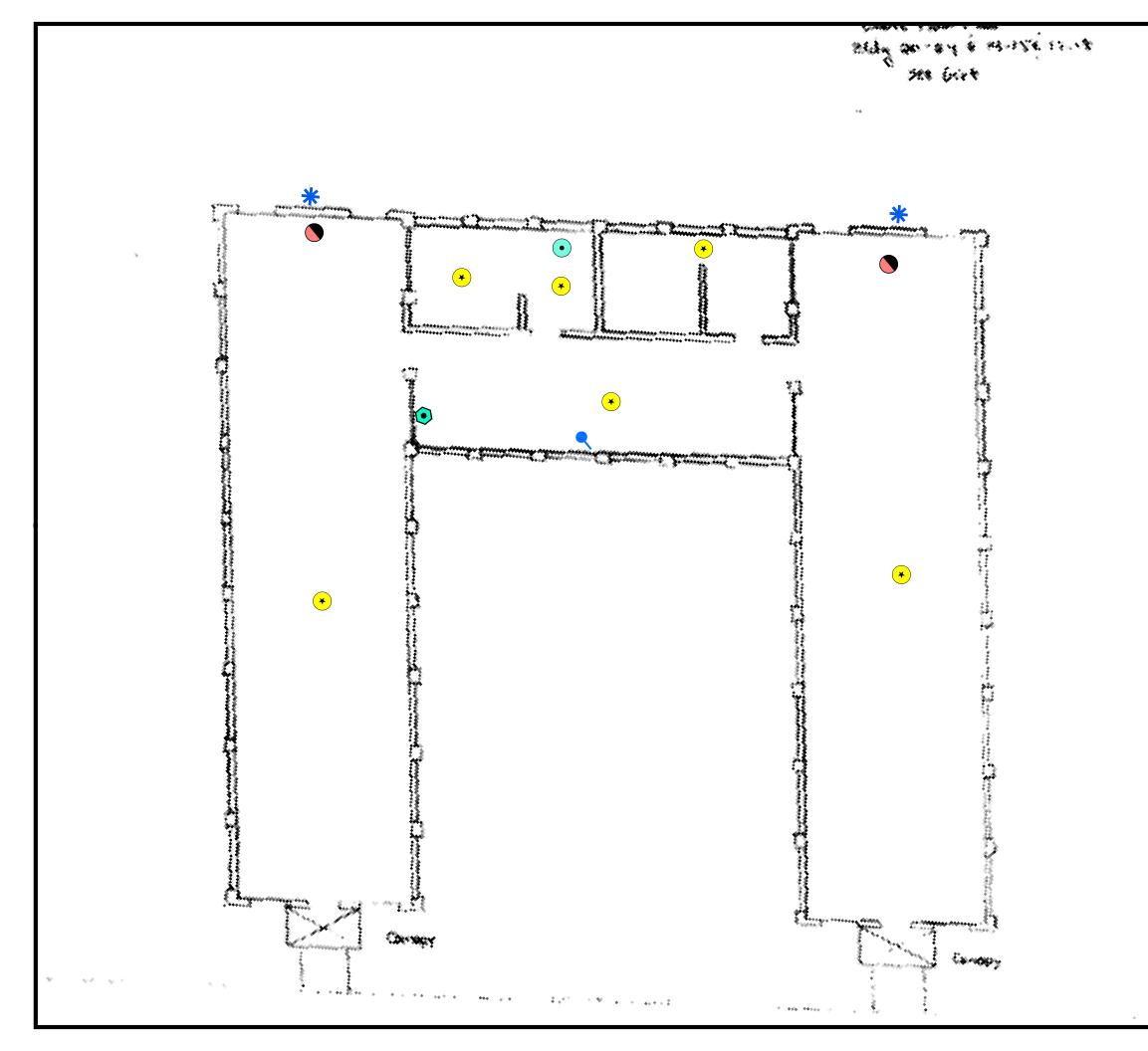


Figure ST1
Site Map with
Site Level Features
Sea Girt Armory
Bldg 17

Legend

Sea Girt Building 17 1st Floor

- * Air Conditioning Unit
- Hot Water Heater
- Light Ballast
- Refrigeration Unit
- Split Unit (Air Conditioner/Heater)
- Water Cooler



Notes:

Floor plans georeferenced via headsup digitizing over 2015 aerial photography
Locations of air emissions, ODS, and FLBs georeferenced via floor plans



Scale:	1 inch = 10 feet
File:	ST1
Date:	5/21/2019

Date: 5/21/2019

Created By: Rosalie Hood,
Anne Timmreck,
Raina Ryan,
Alexandria Petrosh

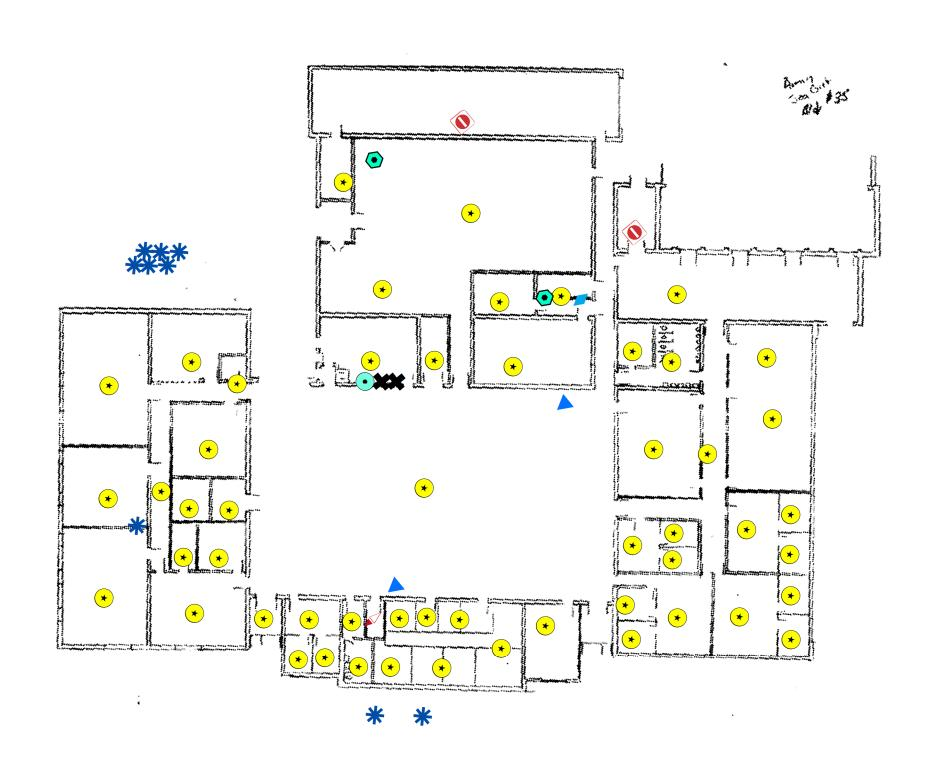



Figure ST2
Site Map with
Site Level Features
Sea Girt Armory
Bldg 35

Legend

Sea Girt Building 35 1st Floor

- * Air Conditioning Unit
- ♣ Boiler
- Drinking Water Fountain
- Freezer Unit
- Hot Water Heater
- ★ Light Ballast
- No Access
- ♦ No FLBs
- Refrigeration Unit



Notes:

Floor plans georeferenced via headsup digitizing over 2015 aerial photography Locations of air emissions, ODS, and FLBs georeferenced via floor plans



Scale: 1 inch = 30 feet

File: ST2

Date: 5/21/2019

Created By: Rosalie Hood, Anne Timmreck, Raina Ryan, Alexandria Petrosh Rowan University &

Stockton University

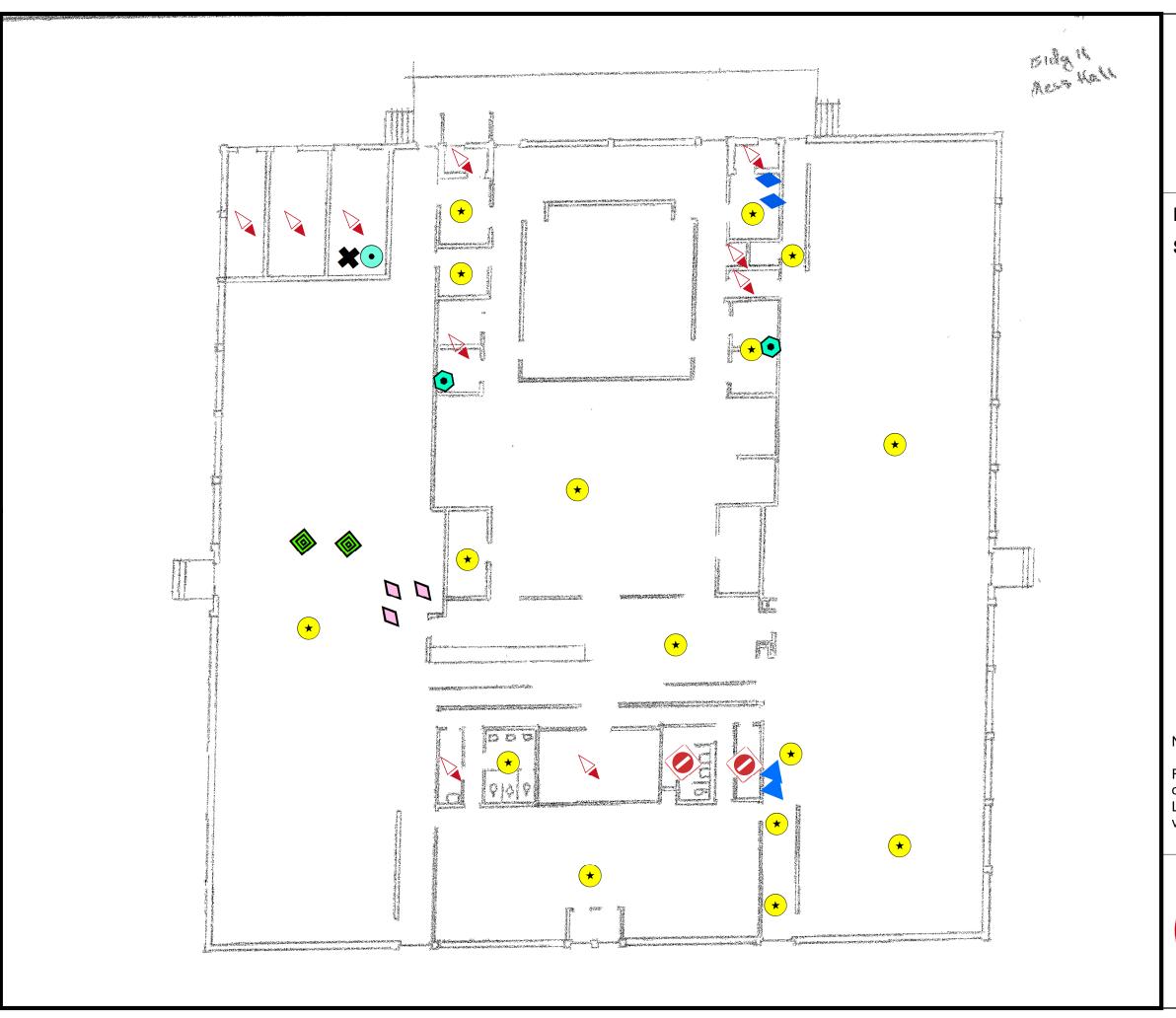


Figure ST3
Site Map with
Site Level Features
Sea Girt Armory
Bldg 11 Mess Hall

Legend

Sea Girt Building 11 Mess Hall 1st Floor



Chilled Serving Counter

Drinking Water Fountain

Hot Water Heater

Ice Machine

★ Light Ballast

No Access

No FLBs

Refrigeration Unit

Soda Machine

0 7.5 15 30 Feet
1 inch = 15 feet

Notes:

Floor plans georeferenced via headsup digitizing over 2015 aerial photography Locations of air emissions, ODS, and FLBs georeferenced via floor plans



Scale: 1 inch = 15 feet

File: ST3

Date: 5/21/2019

Created By: Rosalie Hood, Anne Timmreck, Raina Ryan, Alexandria Petrosh

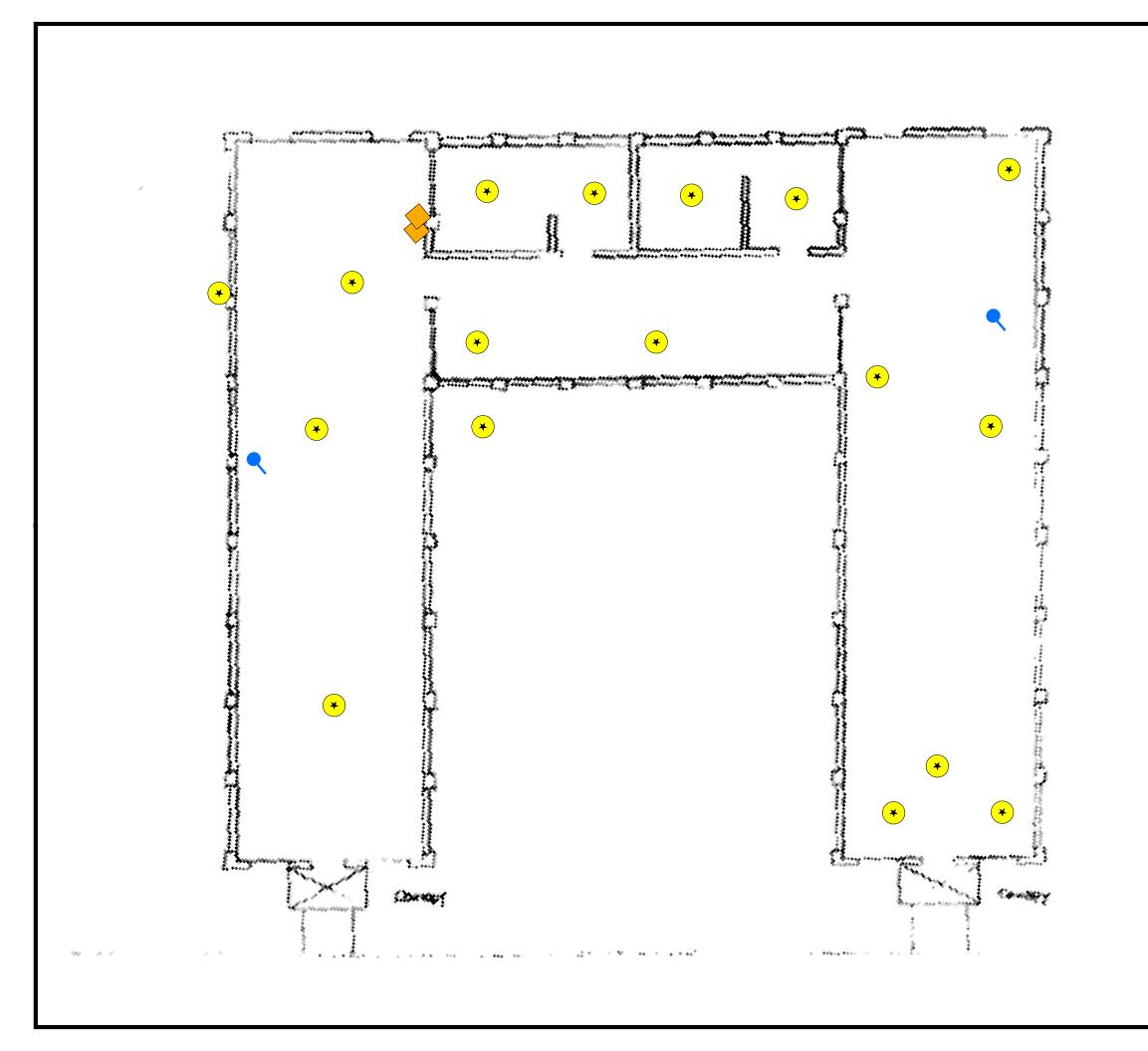


Figure ST4
Site Map with
Site Level Features
Sea Girt Armory
Bldg 14

Legend

Sea Girt Building 14 1st Floor

Forced Air Heater

★ Light Ballast

Water Cooler



Notes:

Floor plans georeferenced via headsup digitizing over 2015 aerial photography Locations of air emissions, ODS, and FLBs georeferenced via floor plans



Scale: 1 inch = 10 feet

File: ST4

Date: 5/21/2019

Created By: Rosalie Hood, Anne Timmreck, Raina Ryan, Alexandria Petrosh Rowan
University
&
Stockton

University

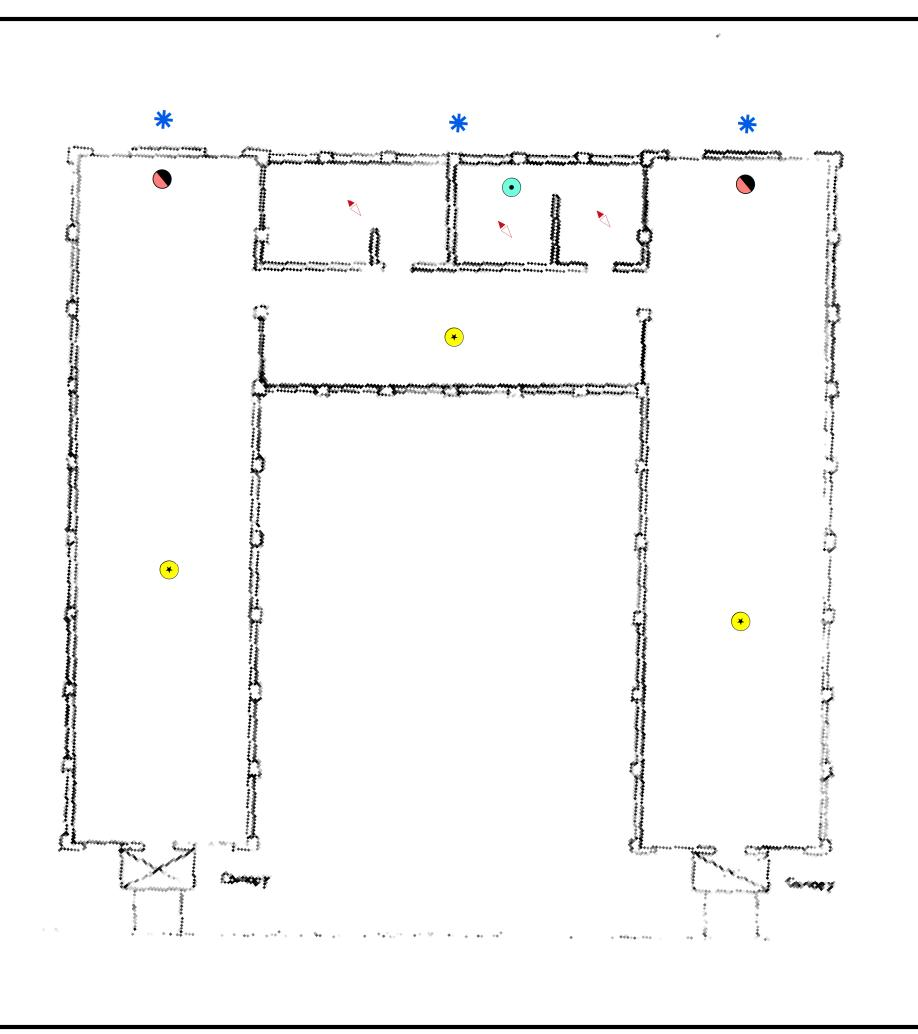



Figure ST6
Site Map with
Site Level Features
Sea Girt Armory
Bldg 18

Legend

Sea Girt Building 18 1st Floor

- * Air Conditioning Unit
- Hot Water Heater
- Light Ballast
- ♦ No FLBs
- Split Unit (Air Conditioner/Heater)



Notes:

Floor plans georeferenced via headsup digitizing over 2015 aerial photography
Locations of air emissions, ODS, and FLBs georeferenced via floor plans



Scale: 1 inch = 10 feet

File: ST6

Date: 5/21/2019

Created By: Rosalie Hood, Anne Timmreck, Raina Ryan, Alexandria Petrosh

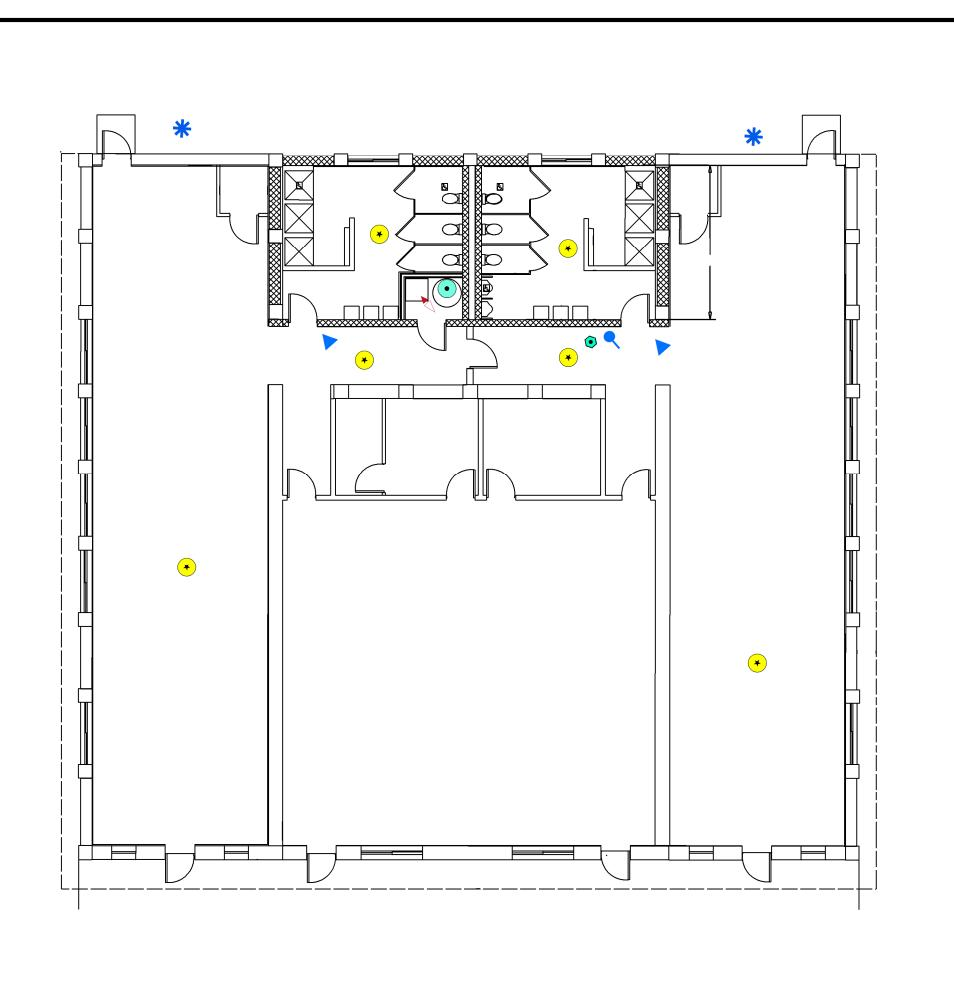
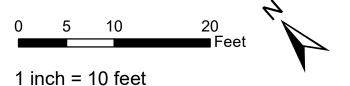


Figure ST7
Site Map with
Site Level Features
Sea Girt Armory
Bldg 20

Legend

Sea Girt Building 20 1st Floor

- * Air Conditioning Unit
- Drinking Water Fountain
- Hot Water Heater
- ★ Light Ballast
- Refrigeration Unit
- Water Cooler
- No FLBs



Notes:

Floor plans georeferenced via headsup digitizing over 2015 aerial photography Locations of air emissions, ODS, and FLBs georeferenced via floor plans



Scale: 1 inch = 10 feet
File: ST7

Date: 5/21/2019

Created By: Rosalie Hood, Anne Timmreck, Raina Ryan, Alexandria Petrosh

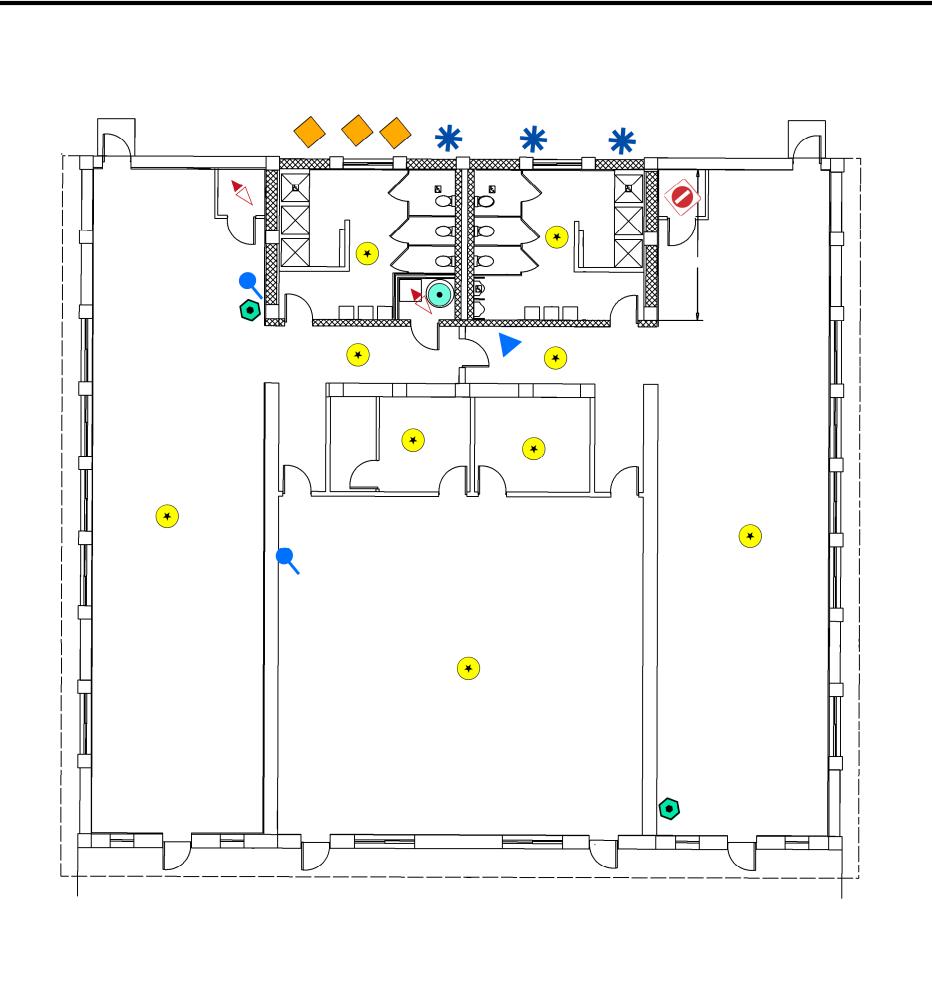


Figure ST8
Site Map with
Site Level Features
Sea Girt Armory
Bldg 21

Legend

Sea Girt Building 21 1st Floor



▲ Drinking Water Fountain

Forced Air Heater

Hot Water Heater

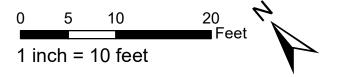
★ Light Ballast

No Access

No FLBs

Refrigeration Unit

Water Cooler



Notes:

Floor plans georeferenced via headsup digitizing over 2015 aerial photography Locations of air emissions, ODS, and FLBs georeferenced via floor plans



Scale: 1 inch = 10 feet
File: ST8

Date: 5/21/2019

Created By: Rosalie Hood, Anne Timmreck, Raina Ryan, Alexandria Petrosh

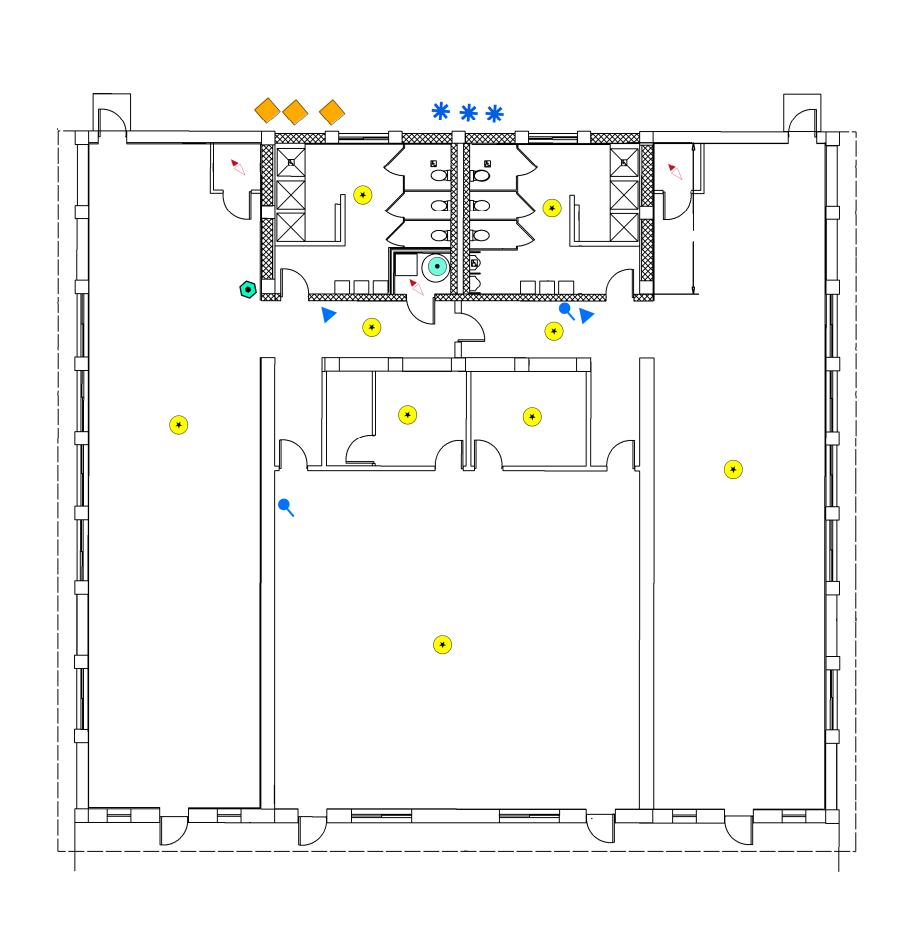



Figure ST9
Site Map with
Site Level Features
Sea Girt Armory
Bldg 22

Legend

Sea Girt Building 22 1st Floor

- * Air Conditioning Unit
- Drinking Water Fountain
- Forced Air Heater
- Hot Water Heater
- ★ Light Ballast
- ♦ No FLBs
- Refrigeration Unit
- Water Cooler



Notes:

Floor plans georeferenced via headsup digitizing over 2015 aerial photography Locations of air emissions, ODS, and FLBs georeferenced via floor plans



Scale: 1 inch = 10 feet

File: ST9

Date: 5/21/2019

Created By: Rosalie Hood, Anne Timmreck, Raina Ryan, Alexandria Petrosh

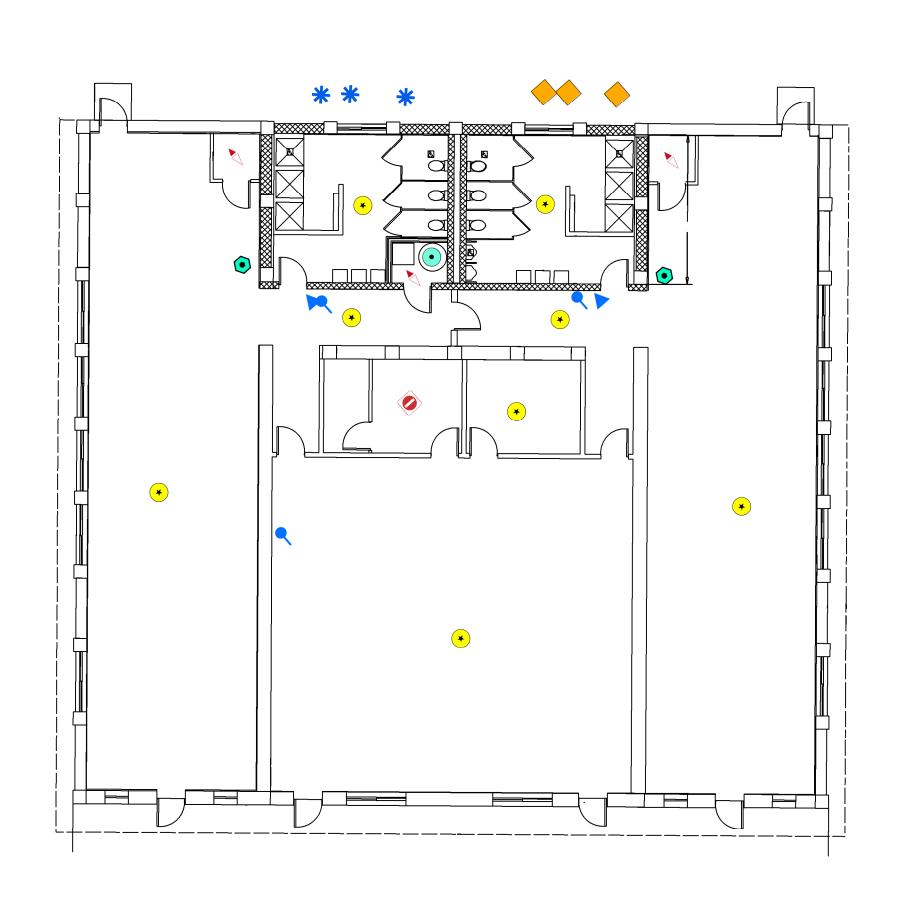


Figure ST10
Site Map with
Site Level Features
Sea Girt Armory
Bldg 23

Legend

Sea Girt Building 23 1st Floor

- * Air Conditioning Unit
- Drinking Water Fountain
- Forced Air Heater
- Hot Water Heater
- ★ Light Ballast
- No Access
- ♦ No FLBs
- Refrigeration Unit
- Water Cooler



Notes:

Floor plans georeferenced via headsup digitizing over 2015 aerial photography Locations of air emissions, ODS, and FLBs georeferenced via floor plans



Scale:	1 inch = 10 feet
File:	ST10

Date: 5/21/2019

Created By: Rosalie Hood, Anne Timmreck, Raina Ryan, Alexandria Petrosh

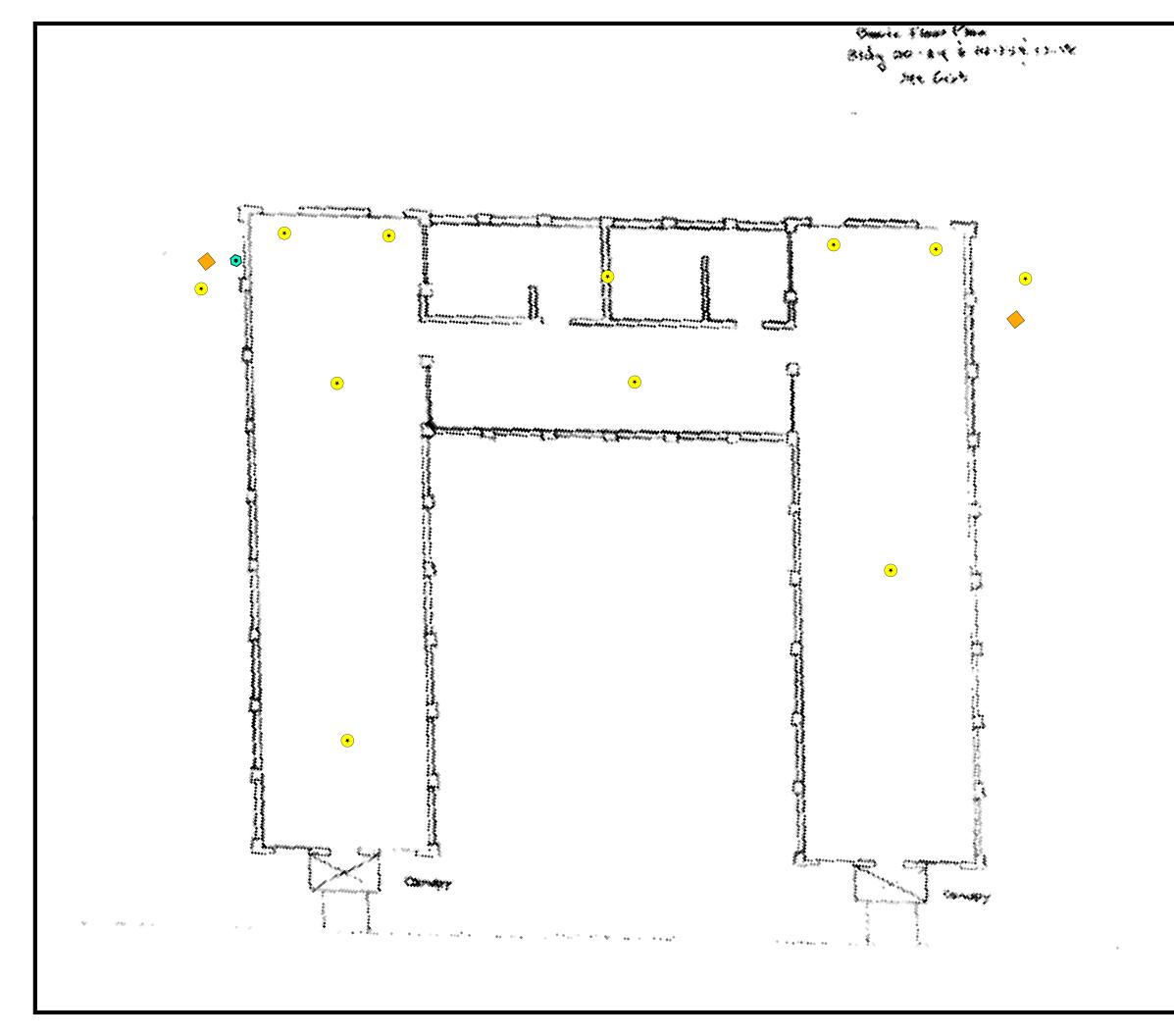


Figure ST11
Site Map with
Site Level Features
Sea Girt Armory
Bldg 24

Legend

Sea Girt Building 24 1st Floor

- Forced Air Heater
- Light Ballast
- Refrigeration Unit



Notes:

Floor plans georeferenced via headsup digitizing over 2015 aerial photography
Locations of air emissions, ODS, and FLBs georeferenced via floor plans



Scale:	1 inch = 10 feet
File:	ST11
Date:	5/21/2019

Created By: Rosalie Hood, Anne Timmreck, Raina Ryan, Alexandria Petrosh

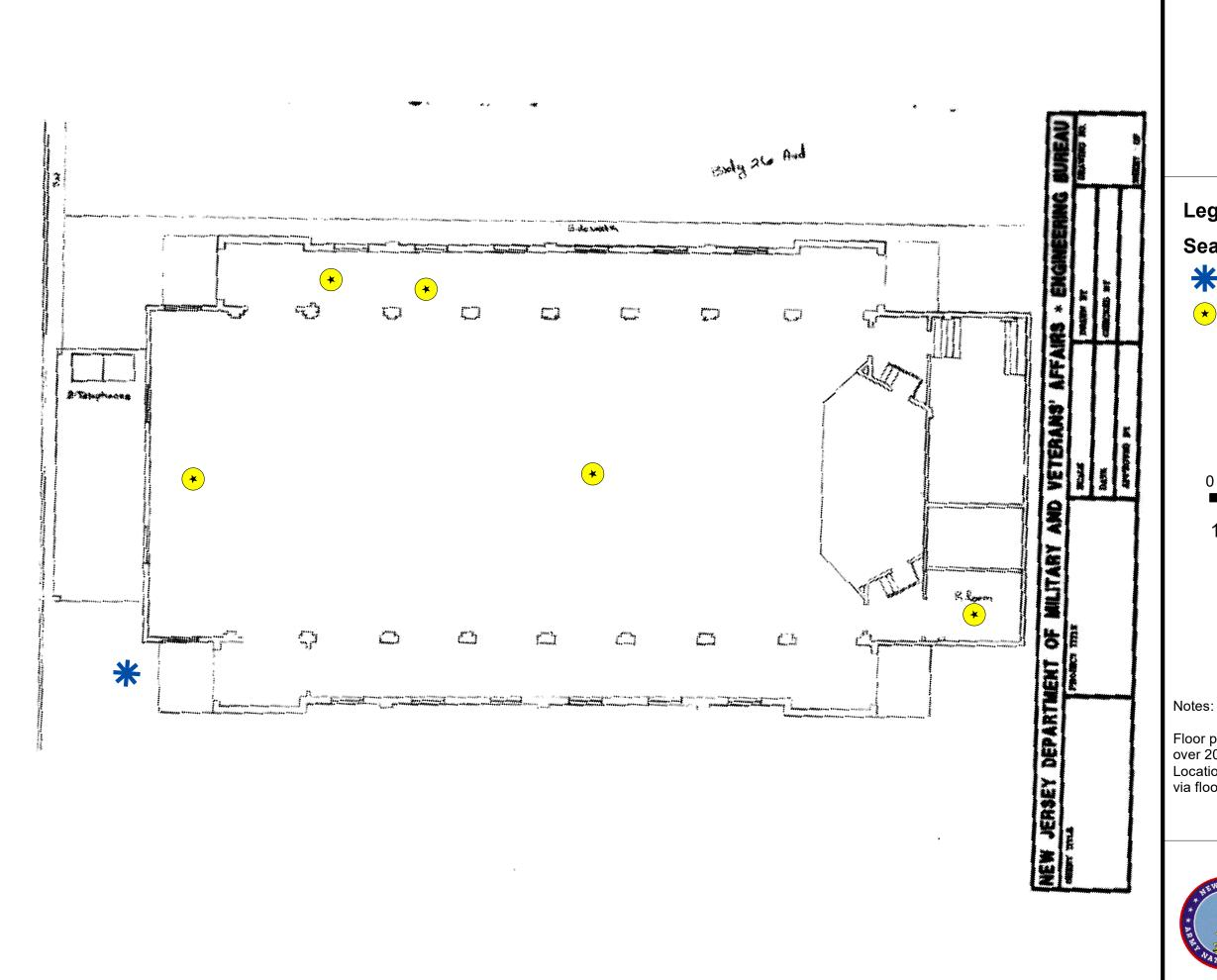


Figure ST12 Site Map with **Site Level Features Sea Girt Armory** Bldg 26

Legend


Sea Girt Building 26 1st Floor



Air Conditioning Unit



Light Ballast



Floor plans georeferenced via headsup digitizing over 2015 aerial photography
Locations of air emissions, ODS, and FLBs georeferenced via floor plans



Scale:	1 inch = 10 feet
File:	ST12

Date: 5/21/2019

Created By: Rosalie Hood, Anne Timmreck, Raina Ryan, Alexandria Petrosh

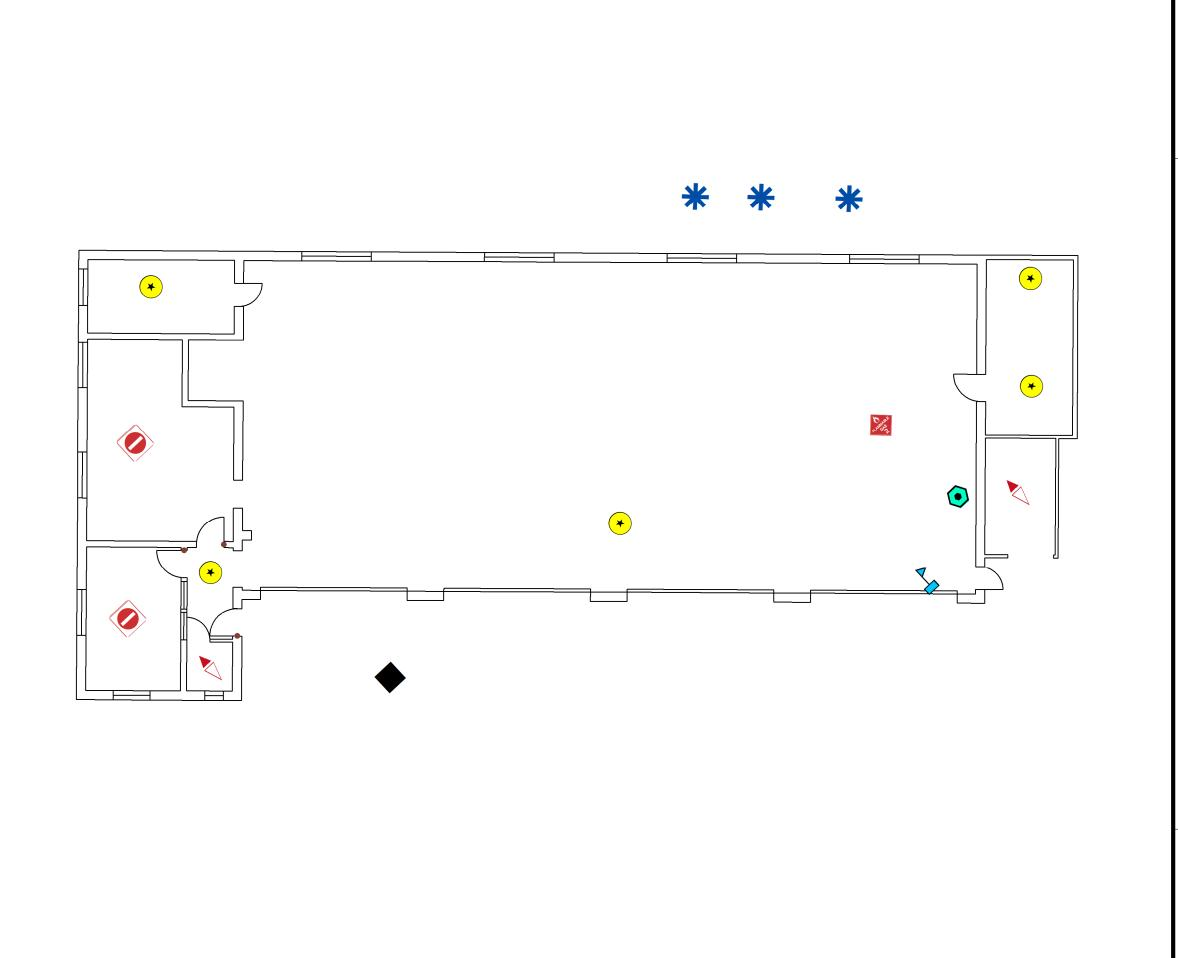
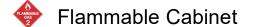


Figure ST13
Site Map with
Site Level Features
Sea Girt Armory
Bldg 36

Legend

Sea Girt Building 36 1st Floor





★ Light Ballast

No Access

No FLBs

Parts Washer

Refrigeration UnitStorage Tank



Notes:

Floor plans georeferenced via headsup digitizing over 2015 aerial photography Locations of air emissions, ODS, and FLBs georeferenced via floor plans



Scale: 1 inch = 10 feet

File: ST13

Date: 5/21/2019

Created By: Rosalie Hood, Anne Timmreck, Raina Ryan, Alexandria Petrosh Rowan
University
&
Stockton

University

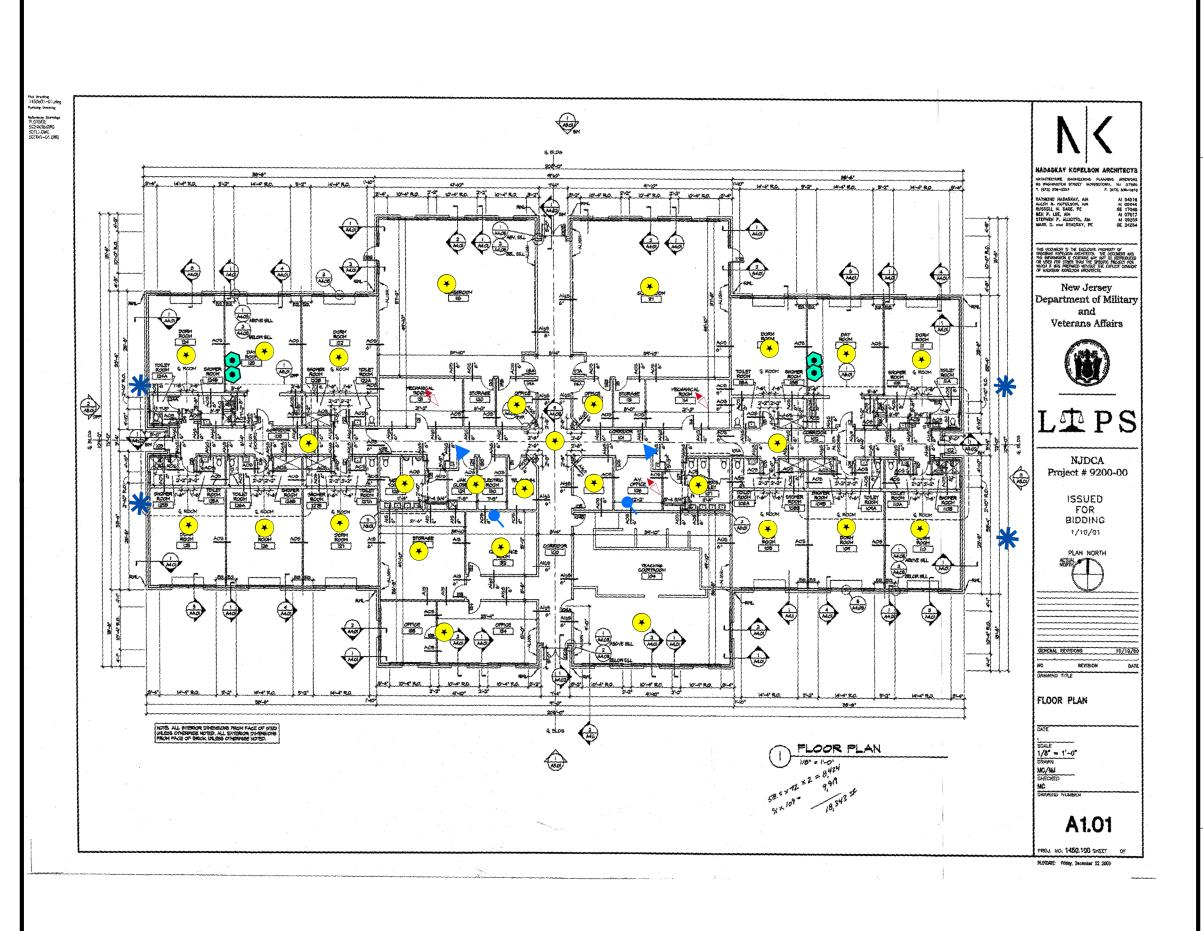
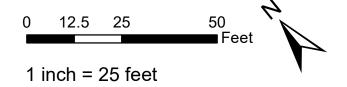


Figure ST14 Site Map with Site Level Features Sea Girt Armory Bldg 37

Legend

Sea Girt Building 37 1st Floor

- * Air Conditioning Unit
- Drinking Water Fountain
- ★ Light Ballast
- Refrigeration Unit
- ♦ No FLBs
- Water Cooler



Notes:

Floor plans georeferenced via headsup digitizing over 2015 aerial photography Locations of air emissions, ODS, and FLBs georeferenced via floor plans



Scale: 1 inch = 25 feet

File: ST14

Date: 5/21/2019

Created By: Rosalie Hood, Anne Timmreck, Raina Ryan, Alexandria Petrosh



Figure ST15
Site Map with
Site Level Features
Sea Girt Armory
Bldg 54

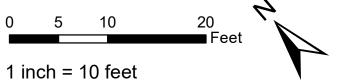
Legend

Sea Girt Building 54 1st Floor



★ Light Ballast

Refrigeration Unit



Floor plans georeferenced via headsup digitizing over 2015 aerial photography Locations of air emissions, ODS, and FLBs georeferenced via floor plans



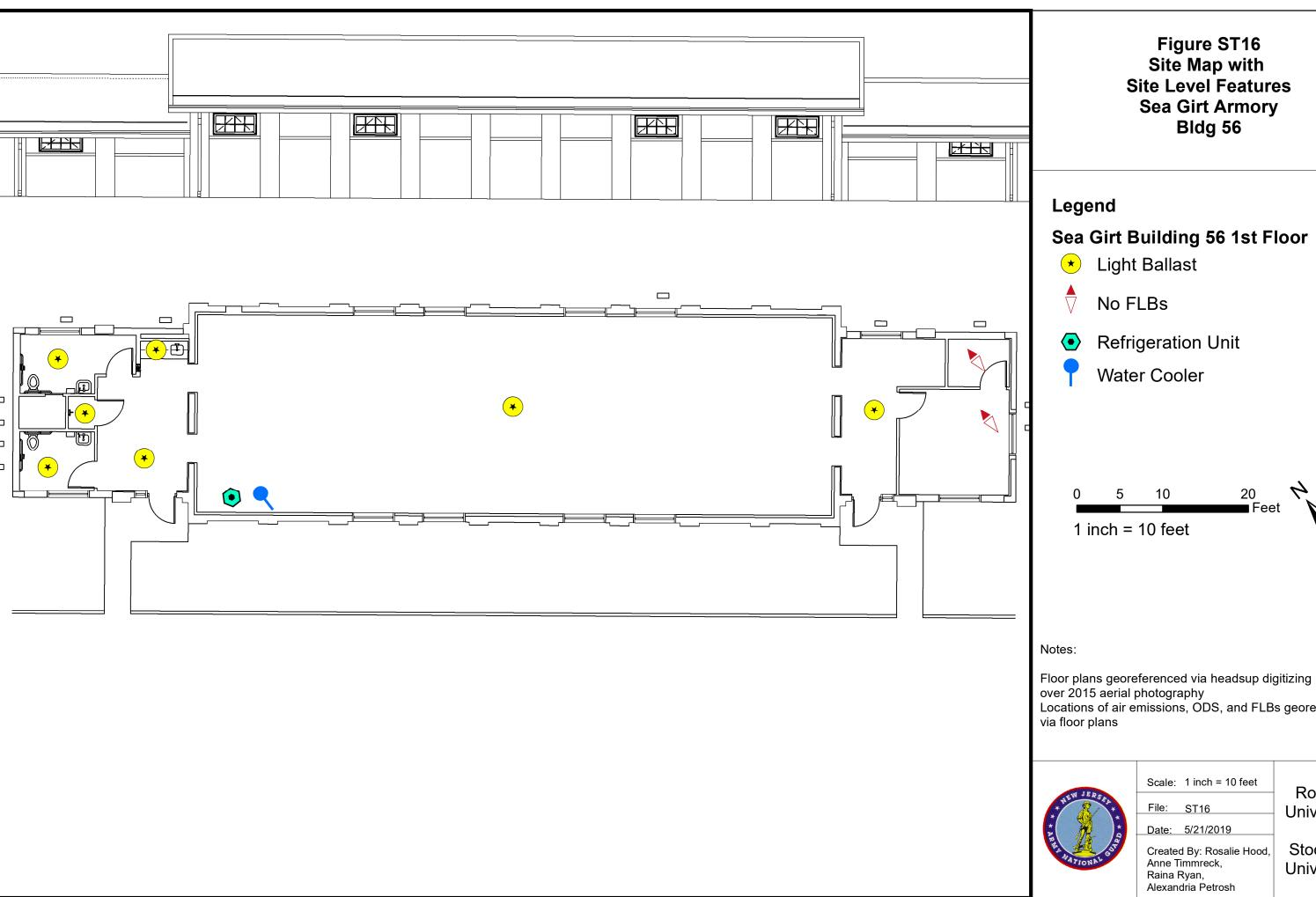
Scale: 1 inch = 10 feet

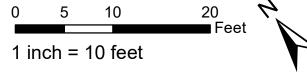
File: ST15

Date: 5/21/2019

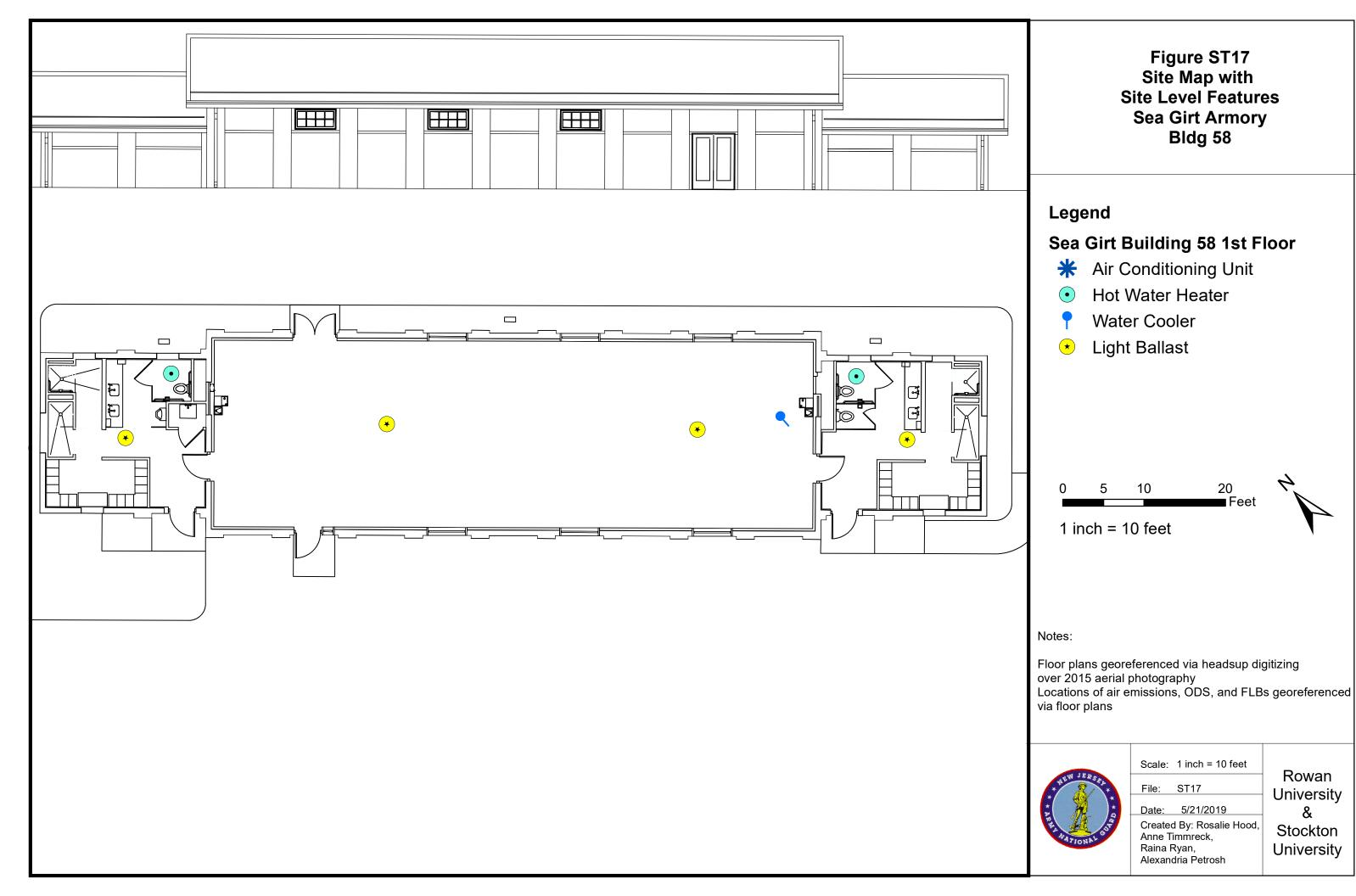
Created By: Rosalie Hood,
Anne Timmreck,
Raina Ryan,

Alexandria Petrosh





Locations of air emissions, ODS, and FLBs georeferenced



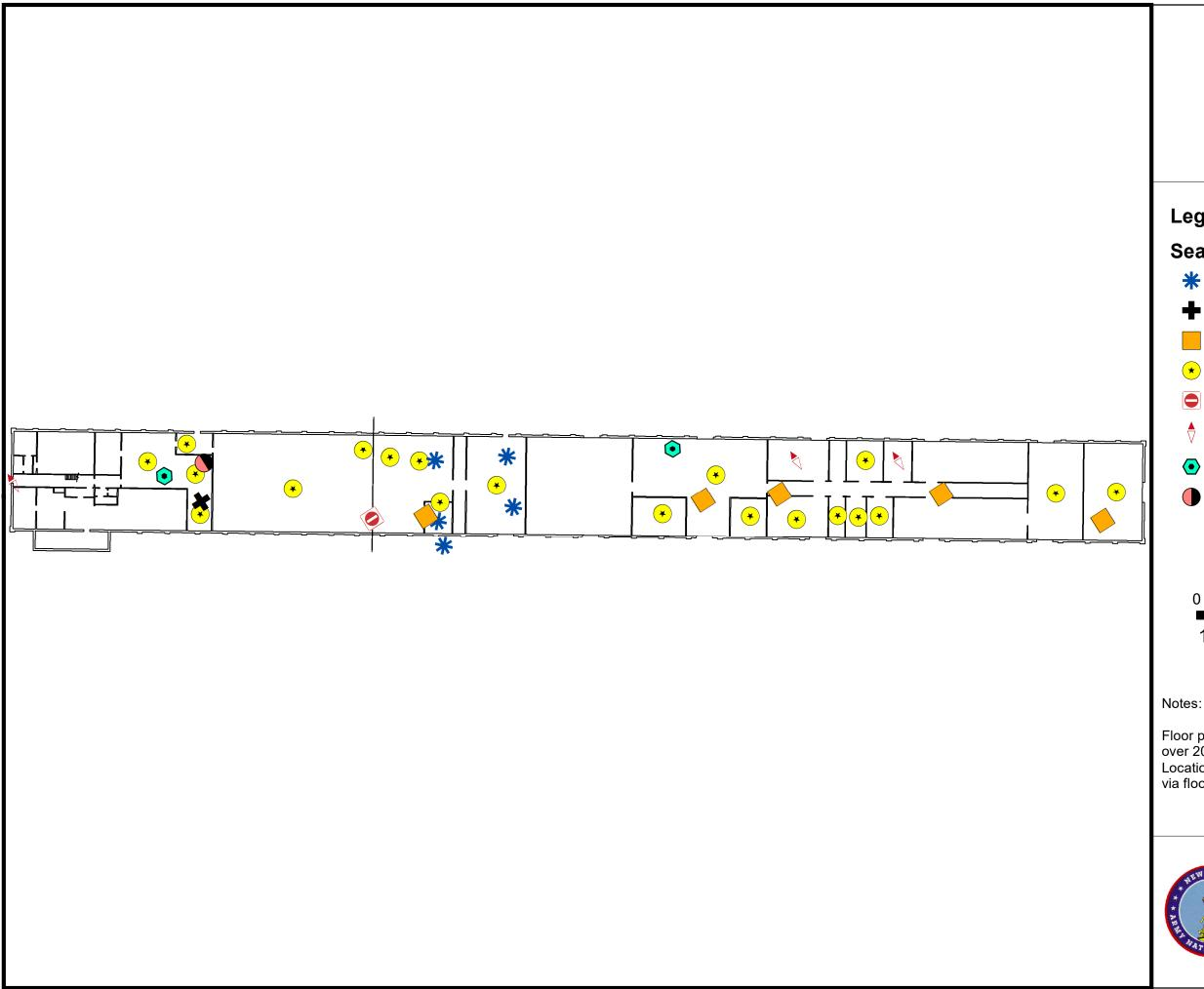
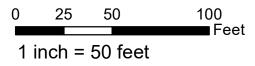


Figure ST18 Site Map with **Site Level Features** Sea Girt Classroom & Off Bldg 60

Legend

Sea Girt Building 60 1st Floor

- Air Conditioning Unit
- Boiler
- Forced Air Heater
- Light Ballast
- No Access
- No FLBs
- Refrigeration Unit
- Split Unit (Air Conditioner/Heater





Floor plans georeferenced via headsup digitizing over 2015 aerial photography Locations of air emissions, ODS, and FLBs georeferenced via floor plans



Scale:	1 inch = 50 feet	

File: ST18

Date: 5/21/2019 Created By: Rosalie Hood, Anne Timmreck, Raina Ryan, Alexandria Petrosh

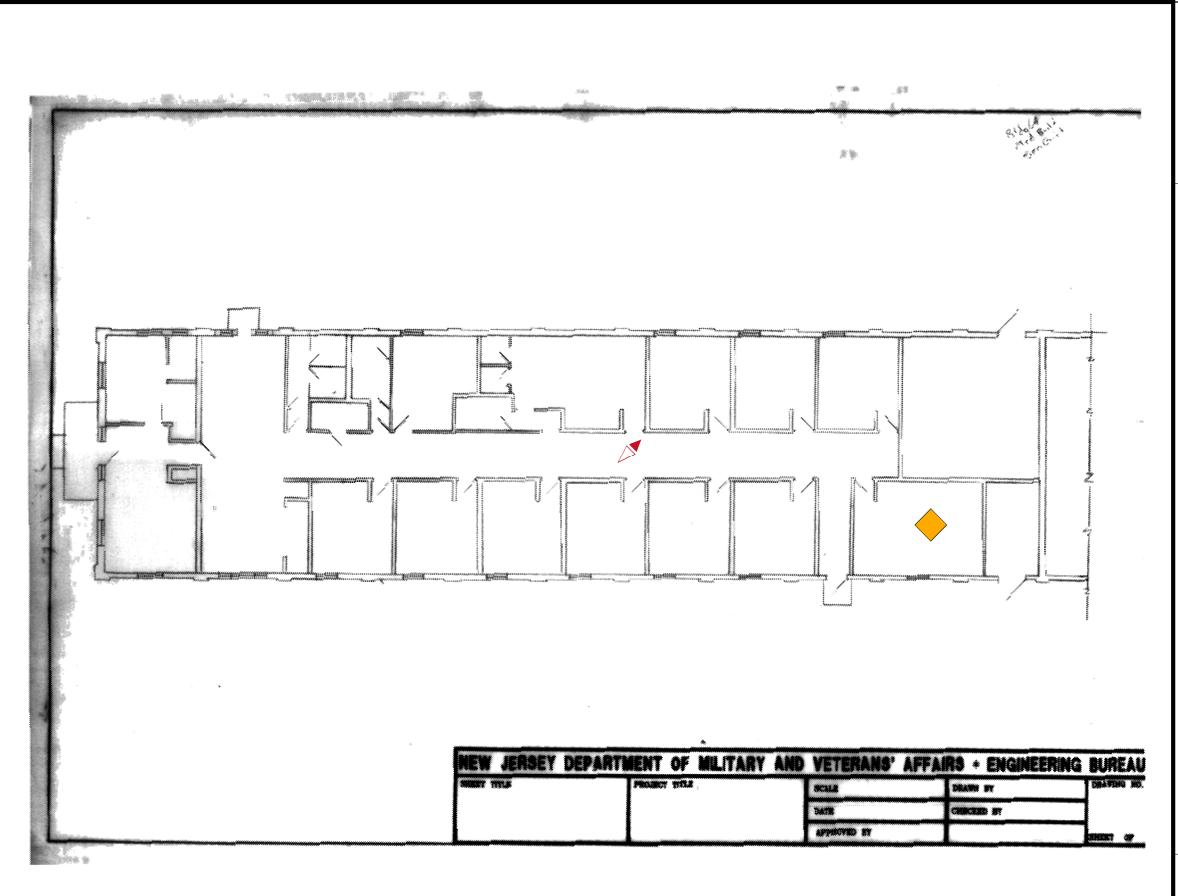


Figure ST19
Site Map with
Site Level Features
Sea Girt Armory
Bldg 64

Legend

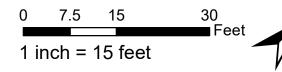
Sea Girt Building 64 1st Floor



Forced Air Heater



No FLBs



Notes:

Floor plans georeferenced via headsup digitizing over 2015 aerial photography Locations of air emissions, ODS, and FLBs georeferenced via floor plans



Scale:	1 inch = 15 feet
File:	ST19

Date: 5/21/2019

Created By: Rosalie Hood, Anne Timmreck, Raina Ryan, Alexandria Petrosh



Figure ST20 Site Map with **Site Level Features Sea Girt Armory Storage** Bldg 65

Legend

Sea Girt Building 65 1st Floor

- Forced Air Heater
- Light Ballast



Floor plans georeferenced via headsup digitizing over 2015 aerial photography Locations of air emissions, ODS, and FLBs georeferenced via floor plans



Scale: 1 inch = 15 feet

File: ST20

Date: 5/21/2019

Created By: Rosalie Hood, Anne Timmreck, Raina Ryan, Alexandria Petrosh

Rowan University & Stockton

University

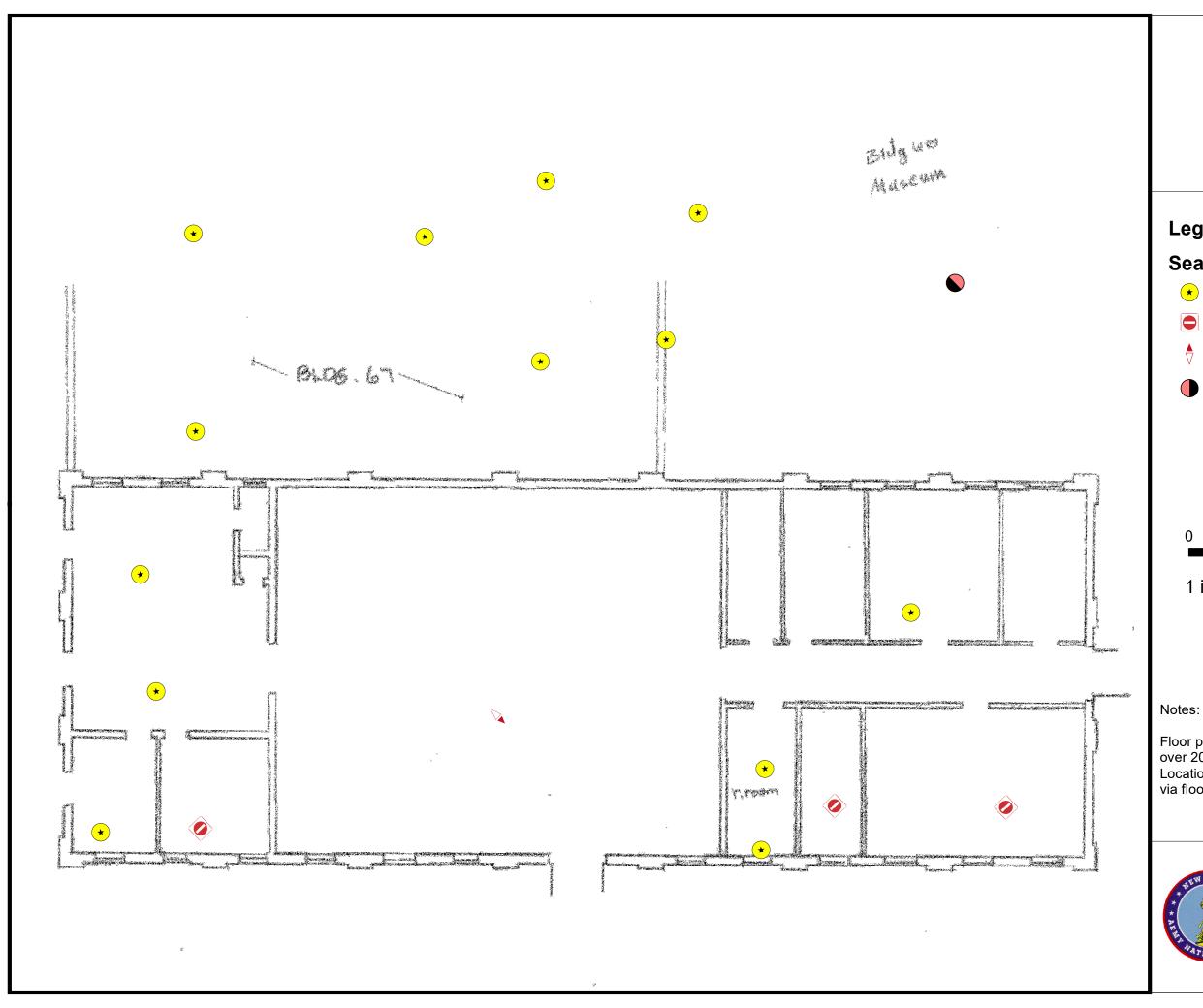


Figure ST21 Site Map with Site Level Features **Sea Girt Museum** Bldg 66

Legend

Sea Girt Building 66 1st Floor

- Light Ballast
- No Access
- No FLBs
- Split Unit (Air Conditioner/Heater



Floor plans georeferenced via headsup digitizing over 2015 aerial photography
Locations of air emissions, ODS, and FLBs georeferenced via floor plans



Scale:	1 inch = 10 feet
File:	ST21
Date:	5/20/2019
	d By: Rosalie Hood,

Raina Ryan, Alexandria Petrosh

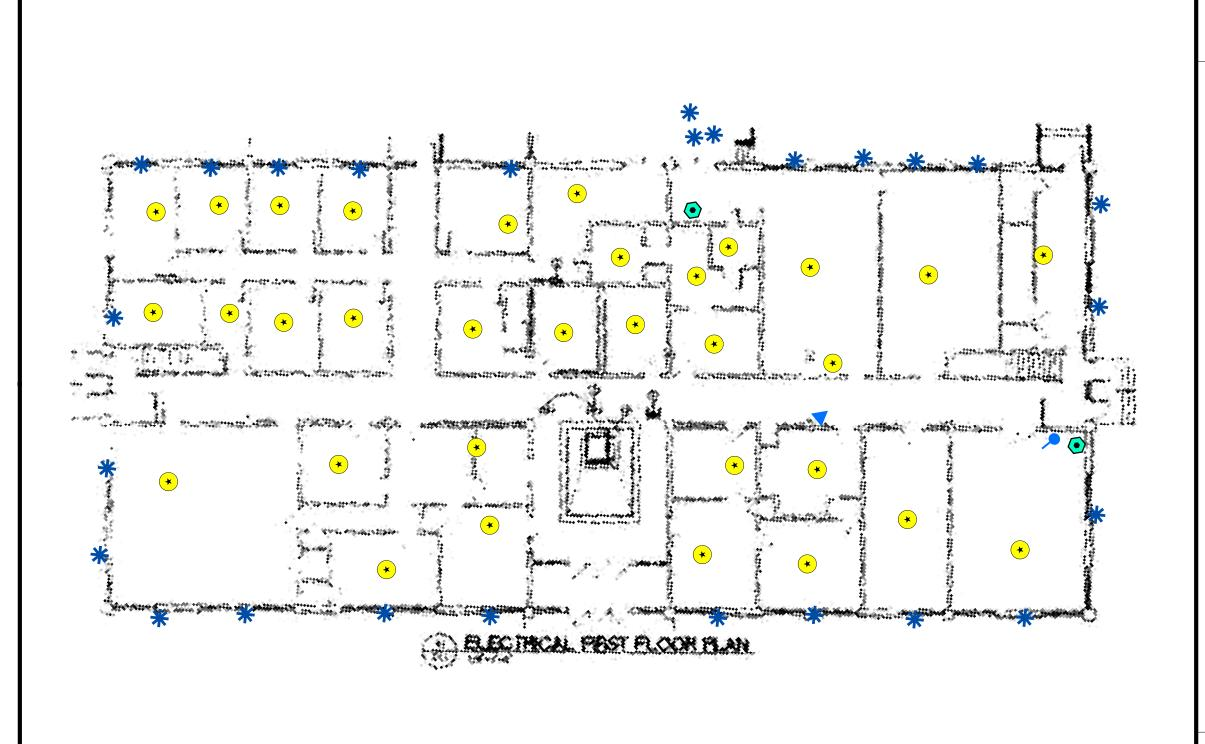



Figure ST22
Site Map with
Site Level Features
Sea Girt Armory
Bldg 7 Floor 1

Legend

Sea Girt Building 7 1st Floor

- * Air Conditioning Unit
- △ Drinking Water Fountain
- Light Ballast
- Refrigeration Unit
- Water Cooler



Notes:

Floor plans georeferenced via headsup digitizing over 2015 aerial photography Locations of air emissions, ODS, and FLBs georeferenced via floor plans



Scale:	1 inch = 15 feet
File:	ST22

Date: 5/21/2019

Created By: Rosalie Hood, Anne Timmreck, Raina Ryan, Alexandria Petrosh




Figure ST23
Site Map with
Site Level Features
Sea Girt Armory
Bldg 7 Floor 2

Legend


Sea Girt Building 7 2nd Floor

- * Air Conditioning Unit
- Drinking Water Fountain
- Water Cooler
- ★ Light Ballast



Notes:

Floor plans georeferenced via headsup digitizing over 2015 aerial photography Locations of air emissions, ODS, and FLBs georeferenced via floor plans



File: ST23	Scale:	1 inch = 15 fee
	File:	ST23

Date: 5/21/2019

Created By: Rosalie Hood,
Anne Timmreck,
Raina Ryan,
Alexandria Petrosh

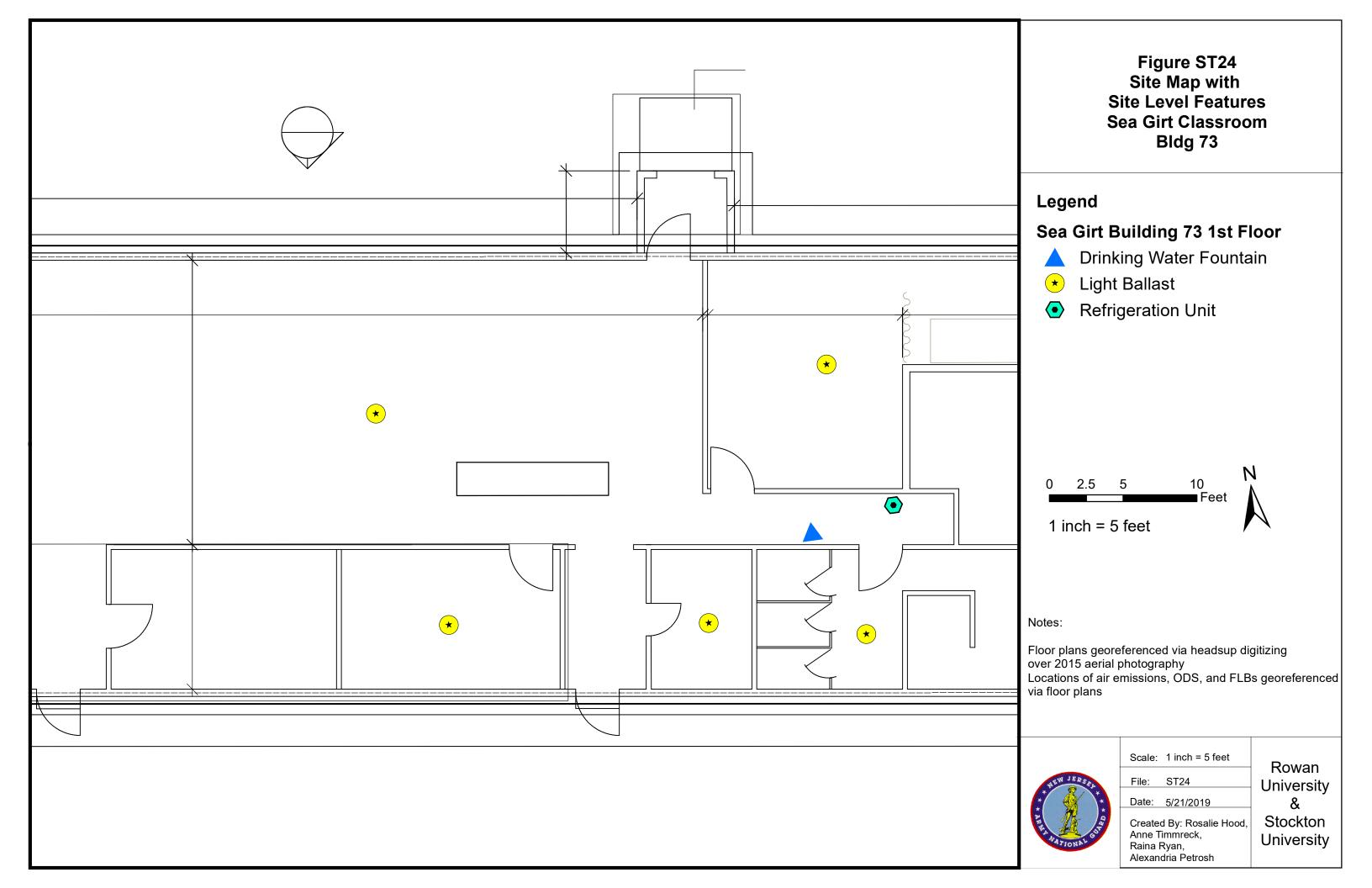


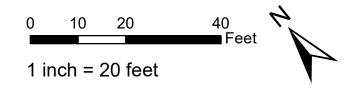


Figure ST25 Site Map with **Site Level Features Sea Girt Armory** Bldg 8 Floor 1

Legend

Sea Girt Building 8 1st Floor

- **Drinking Water Fountain**
- Light Ballast
- No Access
- Refrigeration Unit
- Water Cooler



Notes:

Floor plans georeferenced via headsup digitizing over 2015 aerial photography Locations of air emissions, ODS, and FLBs georeferenced via floor plans



Scale:	1 inch = 20 feet
F-11	0.705

File: ST25 Date: 5/21/2019

Created By: Rosalie Hood, Anne Timmreck,

Stockton University Raina Ryan, Alexandria Petrosh

Rowan

University

&